SCHOOL DISTRICT OF BELOIT BELOIT, WISCONSIN

ANNUAL FINANCIAL REPORT

JUNE 30, 2017

Beloit, Wisconsin June 30, 2017

Table of Contents

	Page No.
INDEPENDENT AUDITORS' REPORT	1 - 3
MANAGEMENT'S DISCUSSION AND ANALYSIS	4 - 5
BASIC FINANCIAL STATEMENTS District-wide Financial Statements Statement of Net Position	6
Statement of Activities	7
Fund Financial Statements Balance Sheet - Governmental Funds	8 - 9
Statement of Revenues, Expenditures and Changes in Fund Balances - Governmental Funds	10 - 11
Statement of Net Position - Fiduciary Funds	12
Statement of Changes in Net Position - Fiduciary Funds	13
Notes to Basic Financial Statements	14 - 34
REQUIRED SUPPLEMENTARY INFORMATION Schedule of Revenues, Expenditures and Changes in Fund Balance - Budget and Actual - General Fund - Budgetary Basis	35
Schedule of Revenues, Expenditures and Changes in Fund Balance - Budget and Actual - Special Education Fund - Budgetary Basis	36
Schedule of Changes in Net OPEB Liability and Related Ratios	37
Schedule of Employer Contributions - Other Post-Employment Benefit	38
Schedule of Proportionate Share of the Net Pension Liability (Asset) - Wisconsin Retirement System	39
Schedule of Contributions - Wisconsin Retirement System	39
Notes to Required Supplementary Information	40 - 41
SUPPLEMENTARY INFORMATION Combining Balance Sheet - Nonmajor Governmental Funds	42
Combining Statement of Revenues, Expenditures and Changes in Fund Balances - Nonmajor Governmental Funds	43
Schedule of Changes in Assets and Liabilities - Pupil Activity Funds	44

Beloit, Wisconsin June 30, 2017

Table of Contents

	Page No.
ADDITIONAL INDEPENDENT AUDITORS' REPORT FOR BASIC FINANCIAL STATEMENTS Independent Auditors' Report on Internal Control Over Financial Reporting and on Compliance and Other Matters Based on an Audit of Financial Statements Performed in Accordance with Government Auditing Standards	45 - 46
FEDERAL AWARDS AND STATE FINANCIAL ASSISTANCE Independent Auditors' Report on Compliance for Each Major Federal and State Program and on Internal Control Over Compliance Required by the Uniform Guidance and the State Single Audit Guidelines	47 - 48
Schedule of Expenditures of Federal Awards	49
Schedule of State Financial Assistance	50
Notes to the Schedules of Expenditures of Federal Awards and State Financial Assistance	51
Schedule of Findings and Questioned Costs	52 - 53
Schedule of Prior Year Audit Findings and Corrective Action Plan	54



INDEPENDENT AUDITORS' REPORT

To the Board of Education School District of Beloit Beloit, Wisconsin

Report on the Financial Statements

We have audited the accompanying financial statements of the governmental activities, each major fund, and the aggregate remaining fund information of the School District of Beloit, Beloit, Wisconsin, ("the District") as of and for the year ended June 30, 2017, and the related notes to the financial statements, which collectively comprise the District's basic financial statements as listed in the table of contents.

Management's Responsibility for the Financial Statements

Management is responsible for the preparation and fair presentation of these financial statements in accordance with accounting principles generally accepted in the United States of America; this includes the design, implementation, and maintenance of internal control relevant to the preparation and fair presentation of financial statements that are free from material misstatement, whether due to fraud or error.

Auditors' Responsibility

Our responsibility is to express opinions on these financial statements based on our audit. We conducted our audit in accordance with auditing standards generally accepted in the United States of America and the standards applicable to financial audits contained in *Government Auditing Standards*, issued by the Comptroller General of the United States. Those standards require that we plan and perform the audit to obtain reasonable assurance about whether the financial statements are free of material misstatement.

An audit involves performing procedures to obtain audit evidence about the amounts and disclosures in the financial statements. The procedures selected depend on the auditors' judgment, including the assessment of the risks of material misstatement of the financial statements, whether due to fraud or error. In making those risk assessments, the auditors consider internal control relevant to the District's preparation and fair presentation of the financial statements in order to design audit procedures that are appropriate in the circumstances, but not for the purpose of expressing an opinion on the effectiveness of the District's internal control. Accordingly, we express no such opinion. An audit also includes evaluating the appropriateness of accounting policies used and the reasonableness of significant accounting estimates made by management, as well as evaluating the overall presentation of the financial statements.

We believe that the audit evidence we have obtained is sufficient and appropriate to provide a basis for our audit opinions.

Opinions

In our opinion, the financial statements referred to above present fairly, in all material respects, the respective financial position of the governmental activities, each major fund, and the aggregate remaining fund information of the District as of June 30, 2017, and the respective changes in financial position thereof for the year then ended in conformity with accounting principles generally accepted in the United States of America.

Emphasis of Matter

As described in Note C.6, the District recorded a prior period adjustment of \$3,809,366 in the government-wide statements to reflect the balance of a capital lease that wasn't recorded in the prior year. Our opinions are not modified with respect to this matter.

Change in Accounting Principle

As discussed in Note C., the District adopted new accounting guidance, GASB Statement No. 74, Financial Reporting for Postemployment Benefit Plans and No. 75, Accounting and Financial Reporting for Postemployment Benefits Other Than Pensions. Our opinions are not modified with respect to these matters.

Other Matters

Required Supplementary Information

Accounting principles generally accepted in the United States of America require that the management's discussion and analysis on pages and the budgetary comparison information and the schedules relating to pensions and other postemployment benefits on pages 35 through 39 be presented to supplement the basic financial statements. Such information, although not part of the basic financial statements, is required by the Governmental Accounting Standards Board, who considers it to be an essential part of financial reporting for placing the basic financial statements in an appropriate operational, economic, or historical context. We have applied certain limited procedures to the required supplementary information in accordance with auditing standards generally accepted in the United States of America, which consisted of inquiries of management about the methods of preparing the information and comparing the information for consistency with management's responses to our inquiries, the basic financial statements, and other knowledge we obtained during our audit of the basic financial statements. We do not express an opinion or provide any assurance on the information because the limited procedures do not provide us with sufficient evidence to express an opinion or provide any assurance.

Other Information

Our audit was conducted for the purpose of forming opinions on the financial statements that collectively comprise the District's basic financial statements. The financial information listed in the table of contents as supplementary information is presented for purposes of additional analysis and is not a required part of the basic financial statements. The schedule of expenditures of federal awards and schedule of state financial assistance are presented for purposes of additional analysis as required by Title 2 U.S. Code of Federal Regulations (CFR) Part 200, Uniform Administrative Requirements, Cost Principles, and Audit Requirements for Federal Awards and the State Single Audit Guidelines issued by the Wisconsin Department of Administration and are also not a required part of the basic financial statements.

The supplementary information and schedules of expenditures of federal awards and state financial assistance are the responsibility of management and were derived from and relate directly to the underlying accounting and other records used to prepare the basic financial statements. Such information has been subjected to the auditing procedures applied in the audit of the basic financial statements and certain additional procedures, including comparing and reconciling such information directly to the underlying accounting and other records used to prepare the basic financial statements or to the basic financial statements themselves, and other additional procedures in accordance with auditing standards generally accepted in the United States of America. In our opinion, the supplementary information, the schedule of expenditures of federal awards and the schedule of state financial assistance are fairly stated, in all material respects, in relation to the basic financial statements as a whole.

Other Reporting Required by Government Auditing S tandards

In accordance with *Government Auditing Standards*, we have also issued our report dated November 28, 2017, on our consideration of the District's internal control over financial reporting and on our tests of its compliance with certain provisions of laws, regulations, contracts, and grant agreements and other matters. The purpose of that report is to describe the scope of our testing of internal control over financial reporting and compliance and the results of that testing, and not to provide an opinion on the internal control over financial reporting or on compliance. That report is an integral part of an audit performed in accordance with *Government Auditing Standards* in considering the District's internal control over financial reporting and compliance.

Certified Public Accountants Green Bay, Wisconsin November 28, 2017

Schench Sc



SCHOOL DISTRICT OF BELOIT MANAGEMENT'S DISCUSSION AND ANALYSIS June 30, 2017

The discussion and analysis of the financial performance of the School District of Beloit (District) provides an overview of financial activities for the fiscal year ended June 30, 2017. The analysis focuses on school district financial performance as a whole. Efforts have been made to provide comparison to prior year data when such data is available. It should be read in conjunction with the District's financial statements, which immediately follow this section.

FINANCIAL HIGHLIGHTS

The District's government-wide financial statements reflect the following:

- Total net position of the District increased to \$76,798,438 from \$68,932,604 or 11.4% at June 30, 2017. This increase is primarily attributable to a \$3,475,269 reduction in OPEB liability due to the implementation of GASB 74 and 75. In addition, the District's share of the WRS pension liability decreased from \$4,837,894 to \$2,355,073.
- Total revenues decreased to \$101,609,443 in fiscal year 2017, down from \$103,358,975 in fiscal year 2016, a decrease of approximately 1.69%.
- Total expenses increased to \$93,290,249 in fiscal year 2017, up from \$92,413,971 in the year ended June 30, 2016, an increase of .95%.

The District's governmental fund financial statements reflect the following:

The general fund had a net increase of \$4,106,637 (per DPI). The district savings was contributed to savings from the district self-funded health insurance plan as well as unspent budgeted salaries.

The debt service funds had a net decrease of \$46,642. The fund balance of debt service will fluctuate each year to due Internal Service Revenue credits on qualified bonds.

The food service fund had a net increase of \$648,655. This is due to the revenues exceeding the expenditures.

The fund balance for all governmental funds at June 30, 2017 was \$22,176,233. Of this amount, \$168,562 was nonspendable; \$4,453,952 was restricted for debt service, nutrition services and special revenues; and \$17,553,719 remains unassigned. Unassigned fund balance is maintained for adequate reserves primarily for working capital for cash flow purposes.

Total governmental funds expenditures were \$97,010,771 including \$47,089,891 for direct instruction.

Consistent with current state statutes and regulations an original budget is adopted in October following determination of official enrollment and certification of state aids. To balance the district's budget in 2016-17 the district implemented the following additional program initiatives or cost savings measures.

Program or cost initiatives that increased the district budget for 2016-17 fiscal year totaled \$1,227,281 and are as follows:

- Employee Compensation increase of 1.69%
- Federal program carryover use
- Virtual Program Expansion
- Facilities Coordinator
- Dual Language expansion (4th grade)

Cost saving initiatives that reduced the district budget for the 2016-17 fiscal year totaled \$4,142,038 and are as follows:

- Employee health insurance premium contribution (2%)
- Align health savings account contribution to qualifying staff
- · Cenergestic energy education software
- Reduction in 1:1 equipment payment through refinancing
- Remove moving costs (Morgan to Fruzen)
- Class size flexibility
- Library Media staff
- Support Staff (Aldrich)
- Support Staff (Kolak)
- Administrative Department budget reductions
- Reduce interns
- Capital Projects

The District invested \$1,655,378 on energy efficiency projects. These projects included window replacement at Converse, replacing air handling unit and adding cooling coils to the High School Fitness Center, upgrade lighting at Aldrich Intermediate School. The District anticipates an estimated annual energy savings of approximately be \$114,288. These savings are in utility, operational and capital cost avoidance.



Beloit, Wisconsin Statement of Net Position June 30, 2017

	I .	overnmental Activities
ASSETS	L	VOUAIRO?
Cash and investments	\$	27,296,795
Receivables		
Taxes		2,726,117
Accounts		80,383
Due from other governments		2,918,551
Inventory		47,374
Prepaid items		121,188
Capital Assets		
Land		6,429,118
Buildings		137,374,774
Equipment		17,701,271
Construction work in progress		359,465
Less: Accumulated depreciation		(43,120,795)
TOTAL ASSETS		151,934,241
DEFERRED OUTFLOWS OF RESOURCES		
Pension plan		16,837,140
LIABILITIES		
Accounts payable		2,568,658
Accrued payroll liabilities		7,232,898
Claims payable		1,198,330
Accrued interest payable		459,697
Unearned revenues		14,289
Long-term Obligations		
Due within one year		4,757,278
Due in more than one year		61,893,125
OPEB liability		4,087,094
Net pension liability		2,355,073
TOTAL LIABILITIES		84,566,442
DEFERRED INFLOWS OF RESOURCES		
Pension plan		7,406,501
NET POSITION		
Net investment in capital assets		52,408,868
Restricted for		
Debt service		1,204,577
Nutrition service		2,625,849
Donor restricted		211,203
Unrestricted		20,347,941
TOTAL NET POSITION	\$	76,798,438

Beloit, Wisconsin Statement of Activities For the Year Ended June 30, 2017

Functions/Programs	Ex	penses		Program R rges for rvices	evenues Operating Grants and Contributions	Changes in Net Position Governmental Activities	1
Governmental Activities							
Regular instruction	\$	32,087,957	\$	1,380,240			
Vocational instruction		1,741,813		31,647	89,976	(1,620,1	
Physical instruction		1,866,594		74,563	95,809	(1,696,2	
Special education instruction Other instruction		8,682,670 4,043,573		362,684	4,002,978 62,278	(4,679,6 (3,618,6	
Total Instruction		48,422,607		1,849,134	10,499,815	(36,073,6	
Support Services							
Pupil services		5,892,899		_	762,291	(5,130,6	308)
Instructional staff services		4,773,575		772	1,639,168	(3,133,6	
General administration services		1,566,300		-	-	(1,566,3	
School administration services		4,183,108		-	44	(4,183,0	
Business services		1,146,707		-	-	(1,146,7	
Operation and maintenance of plant		9,685,923		225	545,070	(9,140,6	
Pupil transportation services		2,241,074		41,899	963,179	(1,235,9	
Food services		4,205,631		52,201	4,982,149	828,7	
Central services		3,025,978		1,539	735	(3,023,7	
Insurance Other support services		589,519 213,450		-	24,017	(589,5 (189,4	
Total Support Services	•	37,524,164		96,636	8,916,653	(28,510,8	
Interest and fiscal charges		1,890,726			97,704	(1,793,0	
-		.,,,,,,,,,,,,,,,,,,,,,,,,,,,,,,,,,,,,,,		~	0.,	(.,,,,,,,	
Non-program General tuition payments		4,733,107		_	3,269	(4,729,8	8381
Special education tuition payments		707,745		-	376,058	(331,6	
Adjustments and refunds		11,900		-	-	(11,9	
Total Non-program		5,452,752			379,327	(5,073,4	
Total School District	\$	93,290,249	\$	1,945,770	\$ 19,893,499	(71,450,9	<u> 380)</u>
	Prope Prope Other State Ger Oth Intere Gain Misce Total Change Net pos Prior pe	erty taxes, levice taxes and federal aid neral Reve in net position - Beginning riod adjustment in accounting	ed for deb ds not res nent earni ital assets nues n ng of Yea nt principle	stricted to spec	cific functions	7,846,3 5,364,8 20,6 63,507,0 2,548,7 114,6 54,2 313,5 79,770,1 8,319,1 68,932,6 (3,928,6 3,475,2	331 790 693 274 556 174 194 604 629)

Beloit, Wisconsin Balance Sheet Governmental Funds June 30, 2017

				Other		Total
			ا رحر	vernmental	ا ا	overnmental
	ے ا	eneral Fund	50	Funds	l	Funds
ASSETS		GIGIALI UNU		i uilus	L	i unus
Cash and investments	\$	22,557,021	\$	4,739,774	\$	27,296,795
Receivables	Ψ	22,007,021	Ψ	4,700,774	Ψ	21,230,133
Taxes		2,726,117		_		2,726,117
Accounts		69,291		11,092		80,383
Due from other funds		282,041		11,032		282,041
Due from other governments		2,690,949		227,602		2,918,551
Inventory		2,090,949		47,374		47,374
Prepaid items		121,188		41,514		121,188
r repaid nome		121,100				121,100
TOTAL ASSETS	\$	28,446,607	\$	5,025,842	\$	33,472,449
LIABILITIES AND FUND BALANCES						
Liabilities						
Accounts payable	\$	2,339,747	\$	228,911	\$	2,568,658
Accrued payroll liabilities		7,232,898	·	-	,	7,232,898
Claims payable		1,198,330		-		1,198,330
Due to other funds		-		282,041		282,041
Unearned revenues		725		13,564		14,289
Total Liabilities		10,771,700		524,516		11,296,216
Fund Balances						
Nonspendable		121,188		47,374		168,562
Restricted		·		ŕ		•
Debt service		-		1,664,274		1,664,274
Donor restricted		-		211,203		211,203
Nutrition service		-		2,578,475		2,578,475
Unassigned		17,553,719		-		17,553,719
Total Fund Balances		17,674,907		4,501,326		22,176,233
TOTAL LIABILITIES AND FUND BALANCES	_\$_	28,446,607	\$	5,025,842	\$	33,472,449

(Continued)

Beloit, Wisconsin Balance Sheet (Continued) Governmental Funds June 30, 2017

Reconciliation to the Statement of Net Position

Total Fund Balances from previous page	\$	22,176,233
Amounts reported for governmental activities in the statement of net position are different because:		
Capital assets used in governmental activities are not financial resources and therefore are not reported in the funds.		118,743,833
The District's proportionate share of the Wisconsin Retirement System pension plan is not an available financial resource; therefore, it is not reported in the fund financial statements:		
Deferred outflows of resources		16,837,140
Net pension liability		(2,355,073)
Deferred inflows of resources		(7,406,501)
Some liabilities, including bonds payable, are not due and payable		
in the current period and therefore are not reported in the funds.		
Bonds and notes payable		(62,495,105)
Debt premium		(970,745)
Other post-employment benefits		(4,087,094)
Compensated absences		(105,841)
Capital lease		(3,078,712)
Accrued interest on long-term obligations		(459,697)
Net Position of Governmental Activities as Reported on the		
Statement of Net Position (see page 6)	_\$_	76,798,438

Beloit, Wisconsin Statement of Revenues, Expenditures and Changes in Fund Balances Governmental Funds For the Year Ended June 30, 2017

Revenues Funds F					Other		Total
Revenues			0	ا		G	
Property taxes	Barrania		General		Funds	L	Funds
State sources	Property taxes Other local sources Interdistrict sources	\$	1,095,721 1,153,309	\$	381,032 40,990	\$	1,476,753 1,194,299
Federal sources							
Total Revenues \$254.290							
Expenditures Sephenditures Sephenditures							
Expenditures Instruction Regular instruction Regular instruction 1,885,480 5,047 1,690,527 5,96cial education instruction 1,885,480 5,047 1,690,527 5,96cial education instruction 5,558,4973 246,173 5,801,180 5,070 5,801,180 5,970 5,970 5,970,327 5,970,	Total Revenues						
Regular instruction 31,094,283 3,468 31,094,891 Vocational instruction 1,855,480 5,047 1,860,527 Special education instruction 8,503,327	•						
Vocational instruction 1,885,480 / 5,047 1,890,527 / 5,03,327 Other instruction 5,554,973 246,173 5,801,327 Other instruction 5,554,973 246,173 5,801,146 Total Instruction 46,835,203 254,688 47,089,891 Support Services 5,753,754 - 5,753,754 Instructional staff services 4,651,980 - 4,651,980 General administration services 1,521,143 - 1,521,143 School administration services 1,107,810 19,460 1,127,270 Operation and maintenance of plant 1,047,072 51,605 10,521,677 Pupil transportation services 2,193,992 46,960 2,240,942 Food services 2,147,118 - 2,147,118 Insurance 59,519 - 2,589,519 - 2,589,519 - 2,589,519 - 2,147,118 - 2,147,118 - 2,147,118 - 2,147,118 - 2,147,118 - 2,147,118 - 2,147,118 -			21 001 423		3 468		31 004 901
Special education instruction 8,503,327 246,173 5,801,146 Total Instruction 46,835,203 254,688 47,089,891 Support Services 5,753,754 - 5,753,754 Instructional staff services 5,753,754 - 5,753,754 Instructional staff services 4,681,980 - 4,851,980 General administration services 4,064,302 - 4,064,302 School administration services 1,107,810 19,460 1,272,70 Operation and maintenance of plant 10,470,072 51,605 10,521,677 Pupil transportation services 2,193,982 46,960 2,240,942 Food services 2,147,118 - 2,147,118 Central services 2,147,118 - 2,147,118 Insurance 589,519 - 589,519 Other support services 213,076 4,646,336 37,180,092 Debt Service 213,076 4,673,36 37,180,092 Pott Service 19,125 1,961,375 1,980,500 Tot							
Other instruction 5,554,973 246,173 5,801,146 Total Instruction 46,835,203 254,688 47,089,891 Support Services 5,753,754 - 5,753,754 Pupil services 4,651,980 - 4,651,980 General administration services 1,521,143 - 1,521,143 School administration services 4,064,302 - 4,064,302 Business services 1,107,810 19,460 1,127,270 Operation and maintenance of plant 10,470,072 51,605 10,521,677 Pupil transportation services 2,193,982 46,960 2,240,942 Food services - 4,349,311 4,349,311 Central services 2,147,118 - 2,147,118 Insurance 589,519 - 589,519 Other support services 32,712,756 4,467,336 37,180,092 Debt Service 11,740,482 3,567,054 5,307,536 Interest 19,125 1,961,375 1,980,500 Non-program 4,733,10					5,047		•
Total Instruction 46,835,203 254,688 47,089,891 Support Services 5,753,754 - 5,753,754 Instructional staff services 4,651,980 - 4,651,980 General administration services 1,521,143 - 1,521,143 School administration services 4,064,302 - 4,064,302 Business services 1,107,810 19,460 1,127,270 Operation and maintenance of plant 10,470,072 51,605 10,521,677 Pupil transportation services 2,193,982 46,960 2,240,942 Food services - 4,349,311 4,494,311 Central services 2,147,118 - 2,147,118 Insurance 589,519 - 589,519 Other support services 213,076 - 213,076 Total Support Services 23,076,056 4,467,336 37,180,092 Principal 1,740,482 3,567,054 5,307,536 Interest 19,152 1,961,375 1,980,500 Total Debt Service					246.173		
Support Services 5,753,754 - 5,753,754 Instructional staff services 4,651,980 - 4,651,980 General administration services 1,521,143 - 1,521,143 School administration services 4,064,302 - 4,064,302 Business services 1,107,810 19,460 1,227,270 Operation and maintenance of plant 10,470,072 51,605 10,521,677 Pupil transportation services 2,193,982 46,960 2,240,942 Food services 2,147,118 - 2,147,118 Central services 21,376 - 4,349,311 Central services 213,076 - 2,213,718 Other support services 32,712,756 4,467,336 37,180,992 Debt Service 32,712,756 4,467,336 37,180,992 Debt Service 1,759,607 5,584,752 5,307,536 Interest 1,759,607 5,584,752 5,307,536 Interest 1,759,607 5,584,729 7,288,036 Non-program		_					47,089,891
Instructional staff services 4,651,980 - 4,651,980 General administration services 1,521,143 - 1,521,143 School administration services 4,064,302 1,601,107,811 19,460 1,127,270 Operation and maintenance of plant 10,470,072 51,605 10,521,677 Pupil transportation services 2,193,982 46,960 2,240,942 Food services 2,147,118 - 2,147,118 School services 2,13,076 - 213		_			-		· · · · · ·
General administration services 1,521,143 - 1,521,143 School administration services 4,064,302 - 4,064,302 Business services 1,107,810 19,460 1,27,270 Operation and maintenance of plant 10,470,072 51,605 10,521,677 Pupil transportation services 2,193,982 46,960 2,240,942 Food services - 4,349,311 4,349,311 4,349,311 Central services 2,147,118 - 2147,118 - 2147,118 Insurance 589,519 - 289,519 - 589,519 Other support services 32,712,766 4,467,336 37,180,092 Debt Service 32,712,766 4,467,336 37,180,092 Debt Service 1,740,482 3,567,054 5,307,536 Interest 1,9125 1,961,375 1,980,500 Total Debt Service 1,759,607 5,528,429 7,288,036 Non-program 4,733,107 - 4,733,107 376,057 Special education tuition payments 4,733,107 - 4,733,107 376,057 Special educ					-		
School administration services 4,064,302 - 4,064,302 Business services 1,107,810 19,460 1,127,270 Operation and maintenance of plant 10,470,072 51,605 10,521,677 Pupil transportation services 2,183,982 46,960 2,240,942 Food services - 4,349,311 4,349,311 Central services 589,519 - 2,147,118 Insurance 589,519 - 2,13,076 Other support services 213,076 - 213,076 Total Support Services 32,712,756 4,467,336 37,180,092 Debt Service 1,740,482 3,567,054 5,307,536 Interest 19,125 1,961,375 1,980,500 Total Debt Service 1,759,607 5,528,429 7,288,036 Non-program 4,733,107 - 4,733,107 General tuition payments 376,057 - 376,057 Adjustments and refunds 11,900 - 11,900 Other Innancing Sources 86,780,318					-		
Business services 1,107,810 19,460 1,127,270 Operation and maintenance of plant 10,470,072 51,605 10,521,677 Pupil transportation services 2,193,982 46,960 2,240,942 Food services - 4,349,311 4,349,311 Central services 2,147,118 - 2,147,118 Insurance 589,519 - 589,519 Other support services 213,076 - 213,076 Total Support Services 32,712,756 4,467,336 37,180,092 Debt Service 1,740,482 3,567,054 5,307,536 Principal 1,740,482 3,567,054 5,307,536 Interest 19,125 1,981,375 1,980,500 Total Debt Service 1,759,607 5,528,429 7,288,036 Non-program 4,733,107 - 4,733,107 Special education tuition payments 376,057 - 376,057 Adjustments and refunds 11,900 - 11,900 Other non-program 331,688 <t< td=""><td></td><td></td><td></td><td></td><td>-</td><td></td><td></td></t<>					-		
Operation and maintenance of plant 10,470,072 51,605 10,521,677 Pupil transportation services 2,193,982 46,960 2,240,942 Food services - 4,349,311 4,349,311 Central services 2,147,118 - 2,147,118 Insurance 589,519 - 589,519 Other support services 213,076 - 213,076 Total Support Services 32,712,756 4,467,336 37,180,092 Debt Service - 1,740,482 3,567,054 5,307,536 Interest 1,759,607 5,528,429 7,288,036 Interest 1,759,607 5,528,429 7,288,036 Non-program 4,733,107 - 4,733,107 Special education tuition payments 376,057 - 4,733,107 Special education tuition payments 31,908 - 31,908 Adjustments and refunds 11,900 - 11,900 Other ron-program 331,688 - 3,31,688 Total Non-program 5,452,					-		
Pupil transportation services 2,193,982 46,980 2,240,942 Food services - 4,349,311 4,349,311 Central services 2,147,118 - 2,147,118 Insurance 589,519 - 589,519 Other support services 213,076 - 213,076 Total Support Services 32,712,766 4,467,336 37,180,092 Debt Service - 19,125 1,961,375 1,980,500 Principal Interest							
Food services - 4,349,311 4,349,311 Central services 2,147,118 - 2,147,118 Insurance 589,519 - 589,519 Other support services 213,076 - 213,076 Total Support Services 32,712,756 4,467,336 37,180,092 Debt Service - 1,740,482 3,567,054 5,307,536 Interest 1,759,607 5,528,429 7,288,036 Non-program 4,733,107 - 4,733,107 Special education tuition payments 376,057 - 376,057 Adjustments and refunds 11,900 - 11,900 Other non-program 331,688 - 331,688 Total Expenditures 36,760,318 10,250,453 97,010,771 Excess of Revenues Over Expenditures 3,906,041 584,653 4,490,694 Other Financing Sources (Uses) 161,815 - 161,815 Sale of capital assets 54,274 - 54,274 Transfers out (16,452)							
Central services 2,147,118 - 2,147,118 Insurance 589,519 - 589,519 Other support services 213,076 - 213,076 Total Support Services 32,712,756 4,467,336 37,180,092 Debt Service 1,740,482 3,567,054 5,307,536 Interest 19,125 1,961,375 1,980,500 Non-program 1,759,607 5,528,429 7,288,036 Non-program 376,057 - 4,733,107 Special education tuition payments 376,057 - 4,733,107 Special education tuition payments 376,057 - 4,733,107 Special education tuition payments 31,688 - 31,688 Other non-program 331,688 - 31,688 Total Non-program 5,452,752 - 5,452,752 Total Expenditures 86,760,318 10,250,453 97,010,771 Excess of Revenues Over Expenditures 3,906,041 584,653 4,490,694 Other Financing Sources (Uses) 1			2,193,902				
Insurance 589,519 - 589,519 Other support services 213,076 - 213,076 Total Support Services 32,712,756 4,467,336 37,180,092 Debt Service 1,740,482 3,567,054 5,307,536 Principal 1,759,607 5,528,429 7,288,036 Non-program 80 1,759,607 5,528,429 7,288,036 Non-program 376,057 - 4,733,107 - 4,733,107 Special education tuition payments 376,057 - 376,057 Adjustments and refunds 11,900 - 11,900 Other non-program 331,688 - 331,688 Total Non-program 5,452,752 - 5,452,752 Total Expenditures 86,760,318 10,250,453 97,010,771 Excess of Revenues Over Expenditures 3,906,041 584,653 4,490,694 Other Financing Sources (Uses) 161,815 - 161,815 Sale of capital assets 54,274 - 54,274 <			2 147 118		-,5-5,511		
Other support services 213,076 - 213,076 Total Support Services 32,712,756 4,467,336 37,180,092 Debt Service 1,740,482 3,567,054 5,307,536 Interest 19,125 1,961,375 1,980,500 Total Debt Service 1,759,607 5,528,429 7,288,036 Non-program 8,760,577 - 4,733,107 Special education tuition payments 376,057 - 376,057 Adjustments and refunds 11,900 - 11,900 Other non-program 331,688 - 331,688 Total Non-program 5,452,752 - 5,452,752 Total Expenditures 86,760,318 10,250,453 97,010,771 Excess of Revenues Over Expenditures 3,906,041 584,653 4,490,694 Other Financing Sources (Uses) 161,815 - 161,815 Capital leases 54,274 - 54,274 Transfers in - 16,452 - 16,452 Transfers out -					_		
Total Support Services 32,712,756 4,467,336 37,180,092 Debt Service 1,740,482 3,567,054 5,307,536 Interest 19,125 1,961,375 1,980,500 Total Debt Service 1,759,607 5,528,429 7,288,036 Non-program 4,733,107 - 4,733,107 Special education tuition payments 376,057 - 376,057 Adjustments and refunds 11,900 - 11,900 Other non-program 331,688 - 331,688 Total Non-program 5,452,752 - 5,452,752 Total Expenditures 3,906,041 584,653 97,010,771 Excess of Revenues Over Expenditures 3,906,041 584,653 4,490,694 Other Financing Sources (Uses) 161,815 - 161,815 Sale of capital assets 54,274 - 54,274 Transfers out (16,452) - (16,452) Transfers out (16,452) - (16,452) Total Other Financing Sources (Uses) 199,637 </td <td></td> <td></td> <td></td> <td></td> <td>-</td> <td></td> <td></td>					-		
Debt Service 1,740,482 3,567,054 5,307,536 Principal 19,125 1,961,375 1,980,500 Total Debt Service 1,759,607 5,528,429 7,288,036 Non-program 8 4,733,107 - 4,733,107 Special education tuition payments 376,057 - 376,057 Adjustments and refunds 11,900 - 11,900 Other non-program 331,688 - 331,688 Total Non-program 5,452,752 - 5,452,752 Total Expenditures 86,760,318 10,250,453 97,010,771 Excess of Revenues Over Expenditures 3,906,041 584,653 4,490,694 Other Financing Sources (Uses) 161,815 - 161,815 Sale of capital assets 54,274 - 54,274 Transfers in - 16,452 - 16,452 Transfers out (16,452) - (16,452) - (16,452) Total Other Financing Sources (Uses) 199,637 16,452 216,089 </td <td></td> <td>-</td> <td>32,712,756</td> <td></td> <td>4,467,336</td> <td></td> <td>37,180,092</td>		-	32,712,756		4,467,336		37,180,092
Interest 19,125 1,961,375 1,980,500 Total Debt Service 1,759,607 5,528,429 7,288,036 Non-program 4,733,107 - 4,733,107 Special education tuition payments 376,057 - 376,057 Adjustments and refunds 11,900 - 11,900 Other non-program 331,688 - 331,688 Total Non-program 5,452,752 - 5,452,752 Total Expenditures 86,760,318 10,250,453 97,010,771 Excess of Revenues Over Expenditures 3,906,041 584,653 4,490,694 Other Financing Sources (Uses) 161,815 - 161,815 Sale of capital assets 54,274 - 54,274 Transfers in - 16,452 - 16,452 Total Other Financing Sources (Uses) 199,637 16,452 216,089 Net Change in Fund Balances 4,105,678 601,105 4,706,783 Fund Balances - Begiinnig of Year 13,569,229 3,900,221 17,469,450							
Total Debt Service 1,759,607 5,528,429 7,288,036 Non-program 306,057 - 4,733,107 Special education tuition payments 376,057 - 376,057 Adjustments and refunds 11,900 - 11,900 Other non-program 331,688 - 331,688 Total Non-program 5,452,752 - 5,452,752 Total Expenditures 86,760,318 10,250,453 97,010,771 Excess of Revenues Over Expenditures 3,906,041 584,653 4,490,694 Other Financing Sources (Uses) 161,815 - 161,815 Capital leases 161,815 - 161,815 Sale of capital assets 54,274 - 54,274 Transfers out - 16,452 - (16,452) Total Other Financing Sources (Uses) 199,637 16,452 216,089 Net Change in Fund Balances 4,105,678 601,105 4,706,783 Fund Balances - Begiinnig of Year 13,569,229 3,900,221 17,469,450 <	· · · · · · · · · · · · · · · · · · ·						
Non-program 4,733,107 - 4,733,107 Special education tuition payments 376,057 - 376,057 Adjustments and refunds 11,900 - 11,900 Other non-program 331,688 - 331,688 Total Non-program 5,452,752 - 5,452,752 Total Expenditures 86,760,318 10,250,453 97,010,771 Excess of Revenues Over Expenditures 3,906,041 584,653 4,490,694 Other Financing Sources (Uses) 161,815 - 161,815 Capital leases 161,815 - 54,274 Transfers in - 16,452 16,452 Transfers out (16,452) - (16,452) Total Other Financing Sources (Uses) 199,637 16,452 216,089 Net Change in Fund Balances 4,105,678 601,105 4,706,783 Fund Balances - Begiinnig of Year 13,569,229 3,900,221 17,469,450 Fund Balances - End of Year \$ 17,674,907 \$ 4,501,326 \$ 22,176,233							
General tuition payments 4,733,107 - 4,733,107 Special education tuition payments 376,057 - 376,057 Adjustments and refunds 11,900 - 11,900 Other non-program 331,688 - - 331,688 Total Non-program 5,452,752 - 5,452,752 Total Expenditures 86,760,318 10,250,453 97,010,771 Excess of Revenues Over Expenditures 3,906,041 584,653 4,490,694 Other Financing Sources (Uses) 161,815 - 161,815 Sale of capital assets 54,274 - 54,274 Transfers in - 16,452 - 16,452 Transfers out (16,452) - (16,452) Total Other Financing Sources (Uses) 199,637 16,452 216,089 Net Change in Fund Balances 4,105,678 601,105 4,706,783 Fund Balances - Begiinnig of Year 13,569,229 3,900,221 17,469,450 Fund Balances - End of Year \$17,674,907 \$4,501,326 \$22,176,233			1,759,607		5,528,429		7,288,036
Special education tuition payments 376,057 - 376,057 Adjustments and refunds 11,900 - 11,900 Other non-program 331,688 - 331,688 Total Non-program 5,452,752 - 5,452,752 Total Expenditures 86,760,318 10,250,453 97,010,771 Excess of Revenues Over Expenditures 3,906,041 584,653 4,490,694 Other Financing Sources (Uses) - 161,815 - 161,815 Sale of capital assets 54,274 - 54,274 Transfers in - 16,452 16,452 Transfers out (16,452) - (16,452) Total Other Financing Sources (Uses) 199,637 16,452 216,089 Net Change in Fund Balances 4,105,678 601,105 4,706,783 Fund Balances - Begiinnig of Year 13,569,229 3,900,221 17,469,450 Fund Balances - End of Year \$17,674,907 \$4,501,326 \$22,176,233			4 733 107		_		A 733 107
Adjustments and refunds 11,900 - 11,900 Other non-program 331,688 - 331,688 Total Non-program 5,452,752 - 5,452,752 Total Expenditures 86,760,318 10,250,453 97,010,771 Excess of Revenues Over Expenditures 3,906,041 584,653 4,490,694 Other Financing Sources (Uses) 161,815 - 161,815 Sale of capital assets 54,274 - 54,274 Transfers in - 16,452 16,452 Transfers out (16,452) - (16,452) Total Other Financing Sources (Uses) 199,637 16,452 216,089 Net Change in Fund Balances 4,105,678 601,105 4,706,783 Fund Balances - Begiinnig of Year 13,569,229 3,900,221 17,469,450 Fund Balances - End of Year \$ 17,674,907 \$ 4,501,326 \$ 22,176,233					- -		
Other non-program 331,688 - 331,688 Total Non-program 5,452,752 - 5,452,752 Total Expenditures 86,760,318 10,250,453 97,010,771 Excess of Revenues Over Expenditures 3,906,041 584,653 4,490,694 Other Financing Sources (Uses) 161,815 - 161,815 Capital leases 54,274 - 54,274 Transfers in - 16,452 16,452 Transfers out (16,452) - (16,452) Total Other Financing Sources (Uses) 199,637 16,452 216,089 Net Change in Fund Balances 4,105,678 601,105 4,706,783 Fund Balances - Begiinnig of Year 13,569,229 3,900,221 17,469,450 Fund Balances - End of Year \$ 17,674,907 \$ 4,501,326 \$ 22,176,233					-		
Total Non-program Total Expenditures 5,452,752 - 5,452,752 Total Expenditures 86,760,318 10,250,453 97,010,771 Excess of Revenues Over Expenditures 3,906,041 584,653 4,490,694 Other Financing Sources (Uses) 161,815 - 161,815 Capital leases 54,274 - 54,274 Sale of capital assets 54,274 - 54,274 Transfers in - 16,452 16,452 Transfers out (16,452) - (16,452) Total Other Financing Sources (Uses) 199,637 16,452 216,089 Net Change in Fund Balances 4,105,678 601,105 4,706,783 Fund Balances - Begiinnig of Year 13,569,229 3,900,221 17,469,450 Fund Balances - End of Year \$ 17,674,907 \$ 4,501,326 \$ 22,176,233					-		
Excess of Revenues Over Expenditures 3,906,041 584,653 4,490,694 Other Financing Sources (Uses) - 161,815 - 161,815 Sale of capital assets 54,274 - 54,274 Transfers in - 16,452 16,452 Transfers out (16,452) - (16,452) Total Other Financing Sources (Uses) 199,637 16,452 216,089 Net Change in Fund Balances 4,105,678 601,105 4,706,783 Fund Balances - Begiinnig of Year 13,569,229 3,900,221 17,469,450 Fund Balances - End of Year \$ 17,674,907 \$ 4,501,326 \$ 22,176,233					_		
Other Financing Sources (Uses) Capital leases 161,815 - 161,815 Sale of capital assets 54,274 - 54,274 Transfers in - 16,452 16,452 Transfers out (16,452) - (16,452) Total Other Financing Sources (Uses) 199,637 16,452 216,089 Net Change in Fund Balances 4,105,678 601,105 4,706,783 Fund Balances - Begiinnig of Year 13,569,229 3,900,221 17,469,450 Fund Balances - End of Year \$ 17,674,907 \$ 4,501,326 \$ 22,176,233	Total Expenditures		86,760,318		10,250,453		97,010,771
Capital leases 161,815 - 161,815 Sale of capital assets 54,274 - 54,274 Transfers in - 16,452 16,452 Transfers out (16,452) - (16,452) Total Other Financing Sources (Uses) 199,637 16,452 216,089 Net Change in Fund Balances 4,105,678 601,105 4,706,783 Fund Balances - Begiinnig of Year 13,569,229 3,900,221 17,469,450 Fund Balances - End of Year \$ 17,674,907 \$ 4,501,326 \$ 22,176,233	Excess of Revenues Over Expenditures		3,906,041		584,653		4,490,694
Sale of capital assets 54,274 - 54,274 Transfers in - 16,452 16,452 Transfers out (16,452) - (16,452) Total Other Financing Sources (Uses) 199,637 16,452 216,089 Net Change in Fund Balances 4,105,678 601,105 4,706,783 Fund Balances - Begiinnig of Year 13,569,229 3,900,221 17,469,450 Fund Balances - End of Year \$ 17,674,907 \$ 4,501,326 \$ 22,176,233							
Transfers in Transfers out Transfers out Total Other Financing Sources (Uses) - 16,452 - (16,452) - (16,452) Net Change in Fund Balances 4,105,678 601,105 4,706,783 Fund Balances - Begiinnig of Year 13,569,229 3,900,221 17,469,450 Fund Balances - End of Year \$ 17,674,907 \$ 4,501,326 \$ 22,176,233					-		
Transfers out Total Other Financing Sources (Uses) (16,452) - (16,452) Net Change in Fund Balances 4,105,678 601,105 4,706,783 Fund Balances - Begiinnig of Year 13,569,229 3,900,221 17,469,450 Fund Balances - End of Year \$ 17,674,907 \$ 4,501,326 \$ 22,176,233			54,274		-		
Total Other Financing Sources (Uses) 199,637 16,452 216,089 Net Change in Fund Balances 4,105,678 601,105 4,706,783 Fund Balances - Begiinnig of Year 13,569,229 3,900,221 17,469,450 Fund Balances - End of Year \$ 17,674,907 \$ 4,501,326 \$ 22,176,233			- (46.4E0)		16,452		
Net Change in Fund Balances 4,105,678 601,105 4,706,783 Fund Balances - Begiinnig of Year 13,569,229 3,900,221 17,469,450 Fund Balances - End of Year \$ 17,674,907 \$ 4,501,326 \$ 22,176,233					16.452		
Fund Balances - Begiinnig of Year 13,569,229 3,900,221 17,469,450 Fund Balances - End of Year \$ 17,674,907 \$ 4,501,326 \$ 22,176,233	· ,						
Fund Balances - End of Year \$ 17,674,907 \$ 4,501,326 \$ 22,176,233	Fund Balances - Begiinnig of Year				·		
				\$		\$	
(Outunided)	(Continued)						

Beloit, Wisconsin

Statement of Revenues, Expenditures and Changes in Fund Balances (Continued)

Governmental Funds For the Year Ended June 30, 2017

Reconciliation to the Statement of Activities		2017
Net Change in Fund Balances from previous page	\$	4,706,783
Net Change in Fund Balances nom previous page	Ψ	4,700,703
Amounts reported for governmental activities in the statement of activities are different because:		
Governmental funds report capital outlays as expenditures. However in the statement of activities the cost of those assets is allocated over their estimated useful lives and reported as depreciation expense.		
Capital outlay reported in governmental fund statements Depreciation expense reported in the statement of activities Amount in which depreciation is less than capital outlays	\$ 4,071,654 (3,986,313)	85,341
In governmental funds the entire proceeds, if any, from the disposal of capital assets is reported as an other financing source. In the statement of activities only the gain (or loss) on the disposal is		
reported.		(426,227)
Certain employee benefits are reported in the governmental funds when amounts are paid. The statement of activities reports the		
value of benefits earned during the year. The accrual of these benefits (increased) decreased by:		(24,686)
Change in the net pension liability (asset) and related deferred inflows and outflows of resources as a result of employer contributions, changes in assumptions and proportionate share and the difference between the expected and actual experience of the pension plan.		(3,381,212)
Change in the net OPEB liability and related deferred inflows and outflows of resources as a result of employer contributions, changes in		(6,667,272)
assumptions and proportionate share and the difference between the expected and actual experience of the pension plan.		2,069,996
The issuance of long-term debt (e.g., bonds) provide current financial resources to the governmental funds, while the repayment of the principal of long-term debt consumes the current financial resources of governmental funds. Neither transaction, however, has any effect on net position. Also, governmental funds report the effect of premium, discounts, losses on advance refundings, and similar items when debt is first issued, whereas these amounts are deferred and amortized in the statement of activities. This amount is the net effect of these differences in the treatment of long-term debt and related items. Principal paid on long-term debt Accretion of escrow for debt retirement Capital leases issued Payment on capital lease Change in interest accrued on long-term debt Debt premium amortized	\$ 3,567,054 53,704 (161,815) 1,740,482 23,380 66,394	5,289,199
Change in Net Position of Governmental Activities as Reported on the		
Statement of Activities (see page 7)		8,319,194

Beloit, Wisconsin Statement of Net Position Fiduciary Funds June 30, 2017

	Pur	/ate pose Fund		Employee Benefit Frust Fund		Agency Funds	Total Fiduciary Funds
ASSETS							
Cash and cash equivalents	_\$	8,622	\$	3,397,707	\$_	91,399	\$ 3,497,728
LIABILITIES							
Accounts payable		•		-		9,685	9,685
Due to student organizations						81,714	81,714
TOTAL LIABILITIES		-	_			91,399	91,399
NET POSITION Restricted for							
Employee benefits		-		3,397,707		-	3,397,707
Scholarships		8,622					8,622
TOTAL NET POSITION	\$	8,622	\$	3,397,707	\$	-	\$ 3,406,329

Beloit, Wisconsin
Statement of Changes in Net Position
Fiduciary Funds
For the Year Ended June 30, 2017

	Private		Employee		Total
		Purpose		Benefit	Fiduciary
		Trust Fund		Trust Fund	Funds
ADDITIONS					
Other local sources	\$	8,118	\$	45,103	\$ 53,221
Other		_		2,390,329	2,390,329
Total Additions		8,118		2,435,432	2,443,550
DEDUCTIONS Trust fund disbursements		-		2,016,573	2,016,573
Change in Net Position		8,118		418,859	426,977
Net Position - July 1		504		2,978,848	2,979,352
Net Position - June 30	<u>\$</u>	8,622	\$	3,397,707	\$ 3,406,329

Beloit, Wisconsin
Notes to Basic Financial Statements
June 30, 2017

NOTE A - SUMMARY OF SIGNIFICANT ACCOUNTING POLICIES

The basic financial statements of the School District of Beloit, Beloit, Wisconsin, ("the District") have been prepared in conformity with accounting principles generally accepted in the United States of America (GAAP) as applied to government units. The Governmental Accounting Standards Board (GASB) is the accepted standard-setting body for establishing governmental accounting and financial reporting principles. The significant accounting principles and policies utilized by the District are described below:

1. Reporting Entity

The School District of Beloit is organized as a unified school district. The District, governed by a seven member elected school board, operates grades K through 12 and is comprised of all or parts of 3 taxing districts.

In accordance with GAAP, the basic financial statements are required to include the District (the primary government) and any separate component units that have a significant operational or financial relationship with the District. The District has not identified any component units that are required to be included in the basic financial statements in accordance with standards established by GASB Statement No. 61.

2. District-Wide and Fund Financial Statements

The district-wide financial statements (i.e., the statement of net position and the statement of activities) report information on all of the nonfiduciary activities of the District. For the most part, the effect of interfund activity has been removed from these statements.

The statement of activities demonstrates the degree to which the direct expenses of a given function are offset by program revenues. *Direct expenses* are those that are clearly identifiable with a specific function or segment. *Program revenues* include 1) charges to customers or applicants who purchase, use, or directly benefit from goods, services, or privileges provided by a given function or segment and 2) grants and contributions that are restricted to meeting the operational or capital requirements of a particular function. Taxes and other items not properly included among program revenues are reported instead as *general revenues*.

Separate financial statements are provided for governmental funds and fiduciary funds, even though the latter are excluded from the district-wide financial statements. Governmental funds include general, special revenue, debt service and capital project funds. The District has no proprietary funds. Major individual governmental funds are reported as separate columns in the fund financial statements.

The District reports the following major governmental fund:

GENERAL FUND

This is the District's main operating fund. It accounts for all financial resources of the general government, except those accounted for in another fund.

Additionally, the government reports the following fund types:

The *private-purpose trust fund* is used to account for resources legally held in trust for scholarship awards. Only earnings on the invested resources may be used to support the scholarships.

The employee benefit trust fund is used to account for resources legally held in trust for other post-employment benefits.

The District accounts for assets held as an agent for various student and parent organizations in an agency fund.

Beloit, Wisconsin
Notes to Basic Financial Statements
June 30, 2017

NOTE A - SUMMARY OF SIGNIFICANT ACCOUNTING POLICIES (Continued)

3. Measurement Focus, Basis of Accounting, and Financial Statement Presentation

The district-wide financial statements are reported using the *economic resources measurement focus* and the *accrual basis of accounting*, as are fiduciary fund financial statements. Revenues are recorded when earned and expenses are recorded when a liability is incurred, regardless of the timing of related cash flows. Property taxes are recognized as revenues in the year for which they are levied. Grants and similar items are recognized as revenues as soon as all eligibility requirements imposed by the provider have been met.

Governmental fund financial statements are reported using the *current financial resources measurement focus* and the *modified accrual basis of accounting*. Revenues are recognized as soon as they are both measurable and available. Revenues are considered to be *available* when they are collectible within the current period or soon enough thereafter to pay liabilities of the current period. For this purpose, the District considers revenues to be available if they are collected within 60 days of the end of the current fiscal period. Expenditures generally are recorded when a liability is incurred, as under accrual accounting. However, debt service expenditures, as well as expenditures related to compensated absences and claims and judgments, are recorded only when payment is due.

Property taxes are recognized as revenue in the fiscal year for which taxes have been levied. Tuition, grants, fees and interest associated with the current fiscal period are all considered to be susceptible to accrual and have been recognized as revenue of the current fiscal period. All other revenue items are considered to be measurable and available only when the cash is received by the District.

As a general rule the effect of interfund activity has been eliminated from the district-wide financial statements.

Amounts reported as *program revenues* include 1) charges to customers or applicants for goods, services, or privileges provided, 2) operating grants and contributions, and 3) capital grants and contributions. Internally dedicated resources are reported as *general revenues* rather than as program revenues. Likewise, general revenues include all taxes.

When both restricted and unrestricted resources are available for use, it is the District's policy to use restricted resources first, then unrestricted resources, as they are needed.

4. Assets, Liabilities, Deferred Outflows/Inflows of Resources and Net Position or Fund Balance

a. Cash and Investments

Cash and investments are combined in the financial statements. Cash deposits consist of demand and time deposits with financial institutions and are carried at cost. Investments are stated at fair value. Fair value is the price that would be received to sell an asset in an orderly transaction between market participants at the measurement date.

b. Accounts Receivable

Accounts receivable are recorded at gross amount with uncollectible amounts recognized under the direct write-off method. No allowance for uncollectible accounts has been provided since it is believed that the amount of such allowance would not be material to the basic financial statements.

c. Interfund Receivables and Payables

During the course of operations, numerous transactions occur between individual funds for goods provided or services rendered. These receivables and payables are classified as "due from other funds" and "due to other funds" in the fund financial statements.

Beloit, Wisconsin
Notes to Basic Financial Statements
June 30, 2017

NOTE A - SUMMARY OF SIGNIFICANT ACCOUNTING POLICIES (Continued)

d. Inventories

Inventories are recorded at cost, which approximates market, using the first-in, first-out method. Inventories consist of expendable supplies held for consumption. The cost is reduced as an expenditure at the time individual inventory items are consumed rather than when purchased.

Inventories of governmental fund types in the fund financial statements are offset by nonspendable fund balance accounts to indicate that they do not represent spendable available financial resources.

e. Prepaid Items

Payments made to vendors that will benefit periods beyond the end of the current fiscal year are recorded as prepaid items, and are accounted for on the consumption method.

Prepaid items of governmental fund types in the fund financial statements are offset by nonspendable fund balance accounts to indicate that they do not represent spendable available financial resources.

f. Capital Assets

Capital assets, which include property, plant, and equipment, are reported in the district-wide financial statements. Capital assets are defined by the District as assets with an initial, individual cost of \$5,000 or higher and an estimated useful life in excess of one year. Such assets are recorded at historical cost or estimated historical cost if purchased or constructed. Donated capital assets are recorded at estimated acquisition value at the date of donation.

The costs of normal maintenance and repairs that do not add to the value of the asset or materially extend asset lives are not capitalized.

Capital assets of the District are depreciated using the straight-line method over the following estimated useful lives:

Governmental
Activities
Years

Assets
Buildings
Furniture and equipment

20 - 65 5 - 30

g. Compensated Absences

Employees may accumulate a total of 120 days of paid leave. Retiring employees will receive a cash payout for up to 60 days of paid leave, accrued in excess of 60 days, at the time of his/her retirement at a value to be determined by the district. The current value is \$100 per day. The District also allows employees to earn vacation pay for each year employed in accordance with District policies. Upon retirement or termination of employment, the employee is entitled to use accumulated vacation days until the vested amount is exhausted. All vacation is accrued when incurred in the district-wide financial statements. A liability for these amounts is reported in the governmental funds in the fund financial statements only if they have matured, for example, as a result of employee resignations and retirements.

h. <u>Deferred Outflows/Inflows of Resources</u>

In addition to assets, the statement of net position will sometimes report a separate section for deferred outflows of resources. This separate financial statement element, deferred outflows of resources, represents a consumption of net position that applies to a future period(s) and so will not be recognized as an outflow of resources (expense/expenditure) until then. The District has one item that qualifies for reporting in this category.

Beloit, Wisconsin Notes to Basic Financial Statements June 30, 2017

NOTE A - SUMMARY OF SIGNIFICANT ACCOUNTING POLICIES (Continued)

This item is related to the District's proportionate share of the Wisconsin Retirement System pension plan and is deferred and amortized over the expected remaining service lives of the pension plan participants.

In addition to liabilities, the statement of net position will sometimes report a separate section for deferred inflows of resources. This separate financial statement element, deferred inflows of resources, represents an acquisition of net position that applies to a future period and so will not be recognized as an inflow of resources (revenue) until that time. The District currently has one item that qualifies for reporting in this category. This item is related to the District's proportionate share of the Wisconsin Retirement System pension plan and is deferred and amortized over the expected remaining service lives of the pension plan participants.

i. Long-term Obligations

In the district-wide financial statements, long-term debt and other long-term obligations are reported as liabilities in the statement of net position. Bond premiums and discounts are deferred and amortized over the life of the bond. Issuance costs are expensed during the current period.

In the fund financial statements, governmental fund types recognize bond premiums and discounts, as well as bond issuance costs, during the current period. The face amount of debt issued is reported as other financing sources. Premiums received on debt issuances are reported as other financing uses. Issuance costs, whether or not withheld from the actual debt proceeds received, are reported as debt service expenditures.

i. Pension

For purposes of measuring the net pension liability (asset), deferred outflows of resources and deferred inflows of resources related to pensions, and pension expense, information about the fiduciary net position of the Wisconsin Retirement System (WRS) and additions to/deductions from WRS' fiduciary net position have been determined on the same basis as they are reported by WRS. For this purpose, benefit payments (including refunds of employee contributions) are recognized when due and payable in accordance with the benefit terms. Investments are reported at fair value.

k. Other Postemployment Benefits Other Than Pensions (OPEB)

For purposes of measuring the net OPEB liability, deferred outflows of resources and deferred inflows of resources related to OPEB, and OPEB expense, information about the fiduciary net position of the School District of Beloit's Other Postemployment Benefit Plan (the "Plan") and additions to/deductions from the Plan's fiduciary net position have been determined on the same basis as they are reported by the Plan. For this purpose, the Plan recognizes benefit payments when due and payable in accordance with the benefit terms.

I. Fund Equity

GOVERNMENTAL FUND FINANCIAL STATEMENTS

Fund balance of governmental funds is reported in various categories based on the nature of any limitations requiring the use of resources for specific purposes. The following classifications describe the relative strength of the spending constraints placed on the purposes for which resources can be used:

 Nonspendable fund balance - Amounts that are not in spendable form (such as inventory, prepaid items, or long-term receivables) or are legally or contractually required to remain intact.

Beloit, Wisconsin

Notes to Basic Financial Statements

June 30, 2017

NOTE A - SUMMARY OF SIGNIFICANT ACCOUNTING POLICIES (Continued)

- Restricted fund balance Amounts that are constrained for specific purposes by external parties (such as grantor or bondholders), through constitutional provisions, or by enabling legislation.
- Committed fund balance Amounts that are constrained for specific purposes by action of the Board of Education. These constraints can only be removed or changed by the Board of Education using the same action that was used to create them.
- Assigned fund balance Amounts that are constrained for specific purposes by action of District management. Residual amounts in any governmental fund, other than the General Fund, are also reported as assigned.
- Unassigned fund balance Amounts that are available for any purpose. Positive unassigned amounts are only reported in the General Fund.

The District has adopted a fund balance spend-down policy regarding the order in which fund balance will be utilized. Where applicable, the policy requires restricted funds to be spent first, followed by committed funds, and then assigned funds. Unassigned funds would be spent last.

DISTRICT-WIDE STATEMENTS

Equity is classified as net position and displayed in three components:

- Net investment in capital assets Amount of capital assets, net of accumulated depreciation, and capital related deferred outflows of resources less outstanding balances of any bonds, mortgages, notes, or other borrowings that are attributable to the acquisition, construction, or improvement of those assets and any capital related deferred inflows of resources.
- Restricted net position Amount of net position that is subject to restrictions that are imposed by 1) external groups, such as creditors, grantors, contributors or laws or regulations of other governments or 2) law through constitutional provisions or enabling legislation.
- Unrestricted net position Net position that is neither classified as restricted nor as net investment in capital assets.

5. Use of Estimates

The preparation of financial statements in conformity with accounting principles generally accepted in the United States of America requires management to make estimates and assumptions that affect the amounts reported in the financial statements and accompanying notes. Actual results could differ from those estimates.

NOTE B - DETAILED NOTES ON ALL FUNDS

1. Cash and Investments

The debt service fund accounts for its transactions through separate and distinct bank and investment accounts as required by State Statutes. In addition, the fiduciary funds use separate and distinct accounts. All other funds share in common bank and investment accounts.

Beloit, Wisconsin Notes to Basic Financial Statements June 30, 2017

NOTE B - DETAILED NOTES ON ALL FUNDS (Continued)

Invested cash consists of deposits and investments that are restricted by Wisconsin Statutes to the following:

Time deposits; repurchase agreements; securities issued by federal, state and local governmental entities; statutorily authorized commercial paper and corporate securities; and the Wisconsin local government investment pool. Investments in the private-purpose and employee benefit trust fund may be invested in other types of investments as authorized under Wisconsin Statute 881.01, "Uniform Prudent Investor Act."

The carrying amount of the District's cash and investments totaled \$30,794,523 on June 30, 2017 as summarized below:

Deposits with financial institutions	\$	29,123,531
Investments		
Money market mutual funds		32,376
Equities exchange traded funds		691,146
Fixed income exchange traded funds		561,416
Repurchase agreements		386,054
	\$	30,794,523
Reconciliation to the basic financial statements:		
District-wide Statement of Net Position	_	

District-wide Statement of Net Position Cash and investments	\$ 27,296,795
Fiduciary Funds Statement of Net Position	
Private purpose trust fund	8,622
Employee benefit trust fund	3,397,707
Agency funds	91,399
	\$ 30,794,523

Fair Value Measurements

The District categorizes its fair value measurements within the fair value hierarchy established by generally accepted accounting principles. The hierarchy is based on the valuation inputs used to measure the fair value of the asset. Level 1 inputs are quoted prices in active markets for identical assets; Level 2 inputs are significant observable inputs; Level 3 inputs are significant unobservable inputs. The District has the following fair value measurements as of June 30, 2017:

	<u> </u>	Fair Value Measurement Using:			sing:
Investment Type	Lev	el 1	Level 2	l	_evel 3
Money market mutual funds	\$ 3	32,376 \$	5 -	\$	-
Exchange traded funds - equity	69	1,146	-		-
Exchange traded funds - fixed income	56	31,416	-		-
Total investments by fair value level	\$ 1,28	4,938 \$	· -	\$	-

Deposits and investments of the District are subject to various risks. Presented below is a discussion of the specific risks and the District's policy related to the risk.

Beloit, Wisconsin

Notes to Basic Financial Statements

June 30, 2017

NOTE B - DETAILED NOTES ON ALL FUNDS (Continued)

Custodial Credit Risk

Custodial credit risk for *deposits* is the risk that, in the event of the failure of a depository financial institution, a government will not be able to recover its deposits or will not be able to recover collateral securities that are in the possession of an outside party. The custodial credit risk for *investments* is the risk that, in the event of the failure of the counterparty (e.g., broker-dealer) to a transaction, a government will not be able to recover the value of its investment or collateral securities that are in the possession of another party. Wisconsin statutes require repurchase agreements to be fully collateralized by bonds or securities issued or guaranteed by the federal government or its instrumentalities. The District does not have an additional custodial credit risk policy.

Deposits with financial institutions within the State of Wisconsin are insured by the Federal Deposit Insurance Corporation (FDIC) in the amount of \$250,000 for the combined amount of all time and savings accounts and \$250,000 for the combined amount of all interest-bearing and noninterest-bearing demand deposit accounts per official custodian per insured depository institution. Deposits with financial institutions located outside the State of Wisconsin are insured by the FDIC in the amount of \$250,000 for the combined amount of all deposit accounts per official custodian per depository institution. Also, the State of Wisconsin has a State Guarantee Fund which provides a maximum of \$400,000 per public depository above the amount provided by an agency of the U.S. Government. However, due to the relatively small size of the State Guarantee Fund in relation to the Fund's total coverage, total recovery of insured losses may not be available.

On June 30, 2017 \$28,938,434 of the District's deposits with financial institutions were in excess of federal and state depository insurance limits.

On June 30, 2017, the District held repurchase agreements of \$386,054 of which the underlying securities are held by the investment counterpart, not in the name of the District.

Credit Risk

Generally, credit risk is the risk that an issuer of an investment will not fulfill its obligation to the holder of the investment. This is measured by the assignment of a rating by a nationally recognized statistical rating organization. Wisconsin statutes limit investments in securities to the top two ratings assigned by nationally recognized statistical rating organizations. Additional types of investments are allowed for the private-purpose trust fund. The District does not have an additional credit risk policy.

Investment Type	Amount	Exempt From isclosure	AAA	Aa	Not Rated
Money market mutual funds	\$ 32,376	\$ -	\$ 32,376	\$ -	\$ -
Exchange traded funds					
fixed income	561,416	-	-	-	561,416
Repurchase agreements	386,054	386,054	 -	-	
Total	\$ 979,846	\$ 386,054	\$ 32,376	\$ -	\$ 561,416

Exchange Traded Fund Transactions

Exchange traded funds - equity (invested in employee benefit trust fund) are considered equity investments not subject to credit risk.

Beloit, Wisconsin Notes to Basic Financial Statements June 30, 2017

NOTE B - DETAILED NOTES ON ALL FUNDS (Continued)

Concentration of Credit Risk

The investment policy of the County contains no limitations on the amount that can be invested in any one issuer.

Interest Rate Risk

Interest rate risk is the risk that changes in market interest rates will adversely affect the fair value of an investment. Generally, the longer the maturity of an investment, the greater the sensitivity of its fair value to changes in market interest rates. The District does not have a formal investment policy that limits investment maturities as a means of managing its exposure to fair value losses arising from increasing interest rates.

Information about the sensitivity of the fair values of the District's investments to market interest rate fluctuations is provided by the table on the following page that shows the distribution of the District's investments by maturity:

			Remaining Maturity (in Months)							
			1:	2 Months		13 to 24	2	25 to 60	Мо	re Than
Investment Type] .	Amount		or Less		Months	1	Months	60 Months	
Money market mutual funds	\$	32,376	\$	32,376	\$	-	\$	-	\$	-
Exchange traded funds										
fixed income		561,416		561,416		-		-		_
Repurchase agreements		386,054		386,054		-		-		-
Totals	\$	979,846	\$	979,846	\$	-	\$		\$	-

2. Property Taxes

The aggregate District tax levy is apportioned and certified in November of the current fiscal year for collection to comprising municipalities based on the immediate past October 1 full or "equalized" taxable property values. As permitted by a collecting municipality's ordinance, taxes must be paid in full or in two or more installments with the first installment payable the subsequent January 31 and a final payment no later than the following July 31. On or before January 15, and by the 20th of each subsequent month thereafter, the District is paid by the collecting municipalities its proportionate share of tax collections received through the last day of the preceding month. On or before August 20, the county treasurer makes full settlement to the District for any remaining balance.

Property taxes are recognized as revenue in the fiscal year levied as they are considered due as of January 1, the date from which interest and penalties accrue for non-payment of a scheduled installment, and full receipt of the entire levy is assured within sixty days of fiscal year end, meeting the availability criteria necessary for property tax revenue recognition by accounting principles generally accepted in the United States of America.

Beloit, Wisconsin Notes to Basic Financial Statements June 30, 2017

NOTE B - DETAILED NOTES ON ALL FUNDS (Continued)

3. Capital Assets

Capital asset activity for the year ended June 30, 2017 was as follows:

Beginning	1		Ending
	Increases	Decreases	Balance
\$ 6,429,118	\$ -	\$ -	\$ 6,429,118
	359,465		359,465
6,429,118	359,465	-	6,788,583
134,245,337	3,129,437	-	137,374,774
17,593,101	582,752	474,582	17,701,271
151,838,438	3,712,189	474,582	155,076,045
39,182,837	3,986,313	48,355	43,120,795
112,655,601	(274,124)	426,227	111,955,250
\$119,084,719		\$ 426,227	118,743,833
			66,334,965
			\$ 52,408,868
s of the District	as follows:		
		9	235,403
			3,750,910
activities		3	3,986,313
	6,429,118 134,245,337 17,593,101 151,838,438 39,182,837 112,655,601 \$119,084,719 s of the District	Balance Increases \$ 6,429,118 - - 359,465 6,429,118 359,465 134,245,337 3,129,437 17,593,101 582,752 151,838,438 3,712,189 39,182,837 3,986,313 112,655,601 (274,124) \$ 119,084,719 \$ 85,341 s of the District as follows:	Balance Increases Decreases \$ 6,429,118 - \$ - \$ - \$ - \$ - \$ - \$ - \$ - \$ - \$ - \$

4. Interfund Transfers

Interfund transfers for the year ended June 30, 2017 were as follows:

Transfer to:
Other Package
Cooperative

Transfers from: General fund

\$ 16,452

Transfers are to fund excess expenditures over revenues in the current fiscal year.

Beloit, Wisconsin

Notes to Basic Financial Statements

June 30, 2017

NOTE B - DETAILED NOTES ON ALL FUNDS (Continued)

5. Long-term Obligations

The following is a summary of changes in long-term obligations of the District for the year ended June 30, 2017:

	Outstanding 7/1/16	Issued	Retired	Outstanding 6/30/17	Due Within One Year
Governmental activities:					
General Obligation Debt					
Bonds	\$ 62,275,000	\$ -	\$ 3,255,000	\$ 59,020,000	\$ 3,365,000
Qualified Zone Academy Bonds	1,319,943	-	222,844	1,097,099	178,875
Qualified Zone Academy Lease	206,089	-	43,083	163,006	33,348
Qualified Energy Conservation Bonds	2,215,000	-	-	2,215,000	-
Notes	99,831	-	99,831	•	-
Total General Obligation Debt	66,115,863	-	3,620,758	62,495,105	3,577,223
Debt premium	1,037,139	-	66,394	970,745	66,394
Capital leases	4,657,379	161.815	1,740,482	3,078,712	1,007,820
Compensated absences	81,155	105,841	81,155	105,841	105,841
Governmental activities					
Long-term obligations	\$ 71.891.536	\$ 267,656	\$ 5.508.789	\$ 66,650,403	\$ 4,757,278

Total interest paid during the year on long-term debt totaled \$2,018,266.

General Obligation Debt

General obligation debt currently outstanding is detailed as follows:

	Issue Date	Interest Rate	Maturity Date	Issue Amount	Outstanding 6/30/17
Qualified Zone Academy Bond	8/23/2004	0.00%	8/23/2018	\$ 1,000,000	\$ 145,099
Qualified Zone Academy Lease	12/28/2005	0.00%	12/28/2020	574,000	163,006
Qualified Zone Academy Bond	12/28/2009	0.00%	9/15/2004	1,785,000	952,000
G.O. Refunding Bonds	3/8/2010	2.65 - 5.90%	10/1/2028	6,270,000	5,420,000
Qualified Energy Conservation					
Bonds	9/16/2012	4.75%	4/1/2032	2,215,000	2,215,000
G.O. Refunding Bonds	9/17/2012	2.00 - 3.00%	4/1/2029	10,000,000	7,770,000
G.O. School Improvement					
Bonds	1/7/2013	2.00 - 3.00%	4/1/2032	57,785,000	45,830,000
Total General Obligation Debt					\$ 62,495,105

Beloit, Wisconsin

Notes to Basic Financial Statements

June 30, 2017

NOTE B - DETAILED NOTES ON ALL FUNDS (Continued)

Annual principal and interest maturities of the outstanding general obligation debt of \$62,495,105 on June 30, 2017 are detailed below:

	Governmental Activities								. ,,.
Year Ended	·		Principal						
June 30	District		Escrow		Total	1	Interest		Total
2018	\$ 3,577,223	\$	29,025	\$	3,606,248	\$	1,863,295	\$	5,469,543
2019	3,687,223		11,821		3,699,044		1,763,816		5,462,860
2020	3,742,348		9,560		3,751,908		1,654,165		5,406,073
2021	3,857,348		4,557		3,861,905		1,540,044		5,401,949
2022	3,954,000		-		3,954,000		1,421,438		5,375,438
2023-2027	21,292,000		-		21,292,000		5,384,809		26,676,809
2028-2032	22,330,000		-		22,330,000		2,257,133		24,587,133
	\$ 62,440,142	\$	54,963	\$	62,495,105	\$	15,884,700	\$	78,379,805

For the governmental activities, the other long-term liabilities are generally liquidated by the general fund.

Qualified Zone Academy Bond and Lease

The District has a \$1,000,000 Qualified Zone Academy Bond which requires annual payments of \$59,875 through August 23, 2018 to be deposited with an escrow agent. The District records the payment as a principal retirement in its financial statements, since the escrow account is irrevocable, and removes the liability from the District's financial statements. Total payments of \$838,250, plus interest earned on the escrow account, will be sufficient to retire the bond at August 23, 2018. At June 30, 2017, the escrow account has a balance of \$854,901.

The District has a \$574,000 Qualified Zone Academy Lease which requires annual payments of \$33,348 through December 28, 2020 to be deposited with an escrow agent. The District records the payment as a principal retirement in its financial statements, since the escrow account is irrevocable, and removes the liability from the District's financial statements. Total payments of \$500,214, plus interest earned on the escrow account, will be sufficient to retire the bond at August 23, 2018. At June 30, 2017, the escrow account has a balance of \$410,994.

The District records the earnings on the escrow accounts over the life of the bond and lease as interest income and debt retirement.

Legal Margin for New Debt

The District's legal margin for creation of additional general obligation debt on June 30, 2017 was \$74,068,414 as follows:

Equalized valuation of the County		\$ 1	,358,339,637
Statutory limitation percentage			(x) 10%
General obligation debt limitation, per Section 67.03 of the			
Wisconsin Statutes			135,833,964
Total outstanding general obligation debt applicable to debt limitation	\$ 62,495,105		
Less: Amounts available for financing general obligation debt			
Debt service fund, less interest of \$934,719 due October 1	729,555		
Net outstanding general obligation debt applicable to debt limitation		•	61,765,550
Legal Margin for New Debt		\$	74,068,414

Beloit, Wisconsin Notes to Basic Financial Statements June 30, 2017

NOTE B - DETAILED NOTES ON ALL FUNDS (Continued)

Capital lease obligation

The District is obligated under various leases accounted for as capital leases that were used to finance the acquisition of capital assets. The following is a schedule of the minimum lease payments under the lease agreements and the present value of the minimum lease payments at June 30, 2017.

Year Ending June 30,	Amount
2018	\$ 1,030,857
2019	1,030,857
	1,030,857
2020	33,716
Total Minimum lease payments	3,126,287
Less: Amount representing interest	 47,576
Present value of future minimum lease payments	\$ 3,078,711

6. Pension Plan

a. Plan Description

The WRS is a cost-sharing, multiple-employer, defined benefit pension plan. WRS benefits and other plan provisions are established by Chapter 40 of the Wisconsin Statutes. Benefit terms may only be modified by the legislature. The retirement system is administered by the Wisconsin Department of Employee Trust Funds (ETF). The system provides coverage to all eligible State of Wisconsin, local government and other public employees. All employees, initially employed by a participating WRS employer on or after July 1, 2011, and expected to work at least 1200 hours a year (880 hours for teachers and school district educational support employees) and expected to be employed for at least one year from employee's date of hire are eligible to participate in the WRS.

ETF issues a standalone Comprehensive Annual Financial Report (CAFR), which can be found at http://etf.wi.gov/publications/cafr/htm.

For employees beginning participation on or after January 1, 1990, and no longer actively employed on or after April 24, 1998, creditable service in each of five years is required for eligibility for a retirement annuity. Participants employed prior to 1990 and on or after April 24, 1998, and prior to July 1, 2011, are immediately vested. Participants who initially became WRS eligible on or after July 1, 2011, must have five years of creditable service to be vested.

Employees who retire at or after age 65 (54 for protective occupation employees, 62 for elected officials and State executive participants) are entitled to receive an unreduced retirement benefit. The factors influencing the benefit are: (1) final average earnings, (2) years of creditable service, and (3) a formula factor.

Final average earnings is the average of the participant's three highest years' earnings. Creditable service is the creditable current and prior service expressed in years or decimal equivalents of partial years for which a participant receives earnings and makes contributions as required. The formula factor is a standard percentage based on employment category.

Employees may retire at age 55 (50 for protective occupation employees) and receive reduced benefits. Employees terminating covered employment before becoming eligible for a retirement benefit may withdraw their contributions and forfeit all rights to any subsequent benefits.

The WRS also provides death and disability benefits for employees.

Beloit, Wisconsin Notes to Basic Financial Statements June 30, 2017

NOTE B - DETAILED NOTES ON ALL FUNDS (Continued)

b. Post-Retirement Adjustments

The Employee Trust Funds Board may periodically adjust annuity payments from the retirement system based on annual investment performance in accordance with s. 40.27, Wis. Stat. An increase (or decrease) in annuity payments may result when investment gains (losses), together with other actuarial experience factors, create a surplus (shortfall) in the reserves, as determined by the system's consulting actuary. Annuity increases are not based on cost of living or other similar factors. For Core annuities, decreases may be applied only to previously granted increases. By law, Core annuities cannot be reduced to an amount below the original, guaranteed amount (the "floor") set at retirement. The Core and Variable annuity adjustments granted during recent years are as follows:

Vaar	Care Fund Adjustment	Variable Fund
Year	Core Fund Adjustment	Adjustment
2007	3.0	10
2008	6.6	0
2009	(2.1)	(42)
2010	(1.3)	22
2011	(1.2)	11
2012	(7.0)	(7)
2013	(9.6)	9
2014	4.7	25
2015	2.9	2
2016	0.5	(5)

c. Contributions

Required contributions are determined by an annual actuarial valuation in accordance with Chapter 40 of the Wisconsin Statutes. The employee required contribution is one-half of the actuarially determined contribution rate for general category employees, including teachers, and Executives and Elected Officials. Starting on January 1, 2016, the Executives and Elected Officials category was merged into the General Employee Category. Required contributions for protective employees are the same rate as general employees. Employers are required to contribute the remainder of the actuarially determined contribution rate. The employer may not pay the employee required contribution unless provided for by an existing collective bargaining agreement.

During the reporting period, the WRS recognized \$2,606,673 in contributions from the District.

Contribution rates as of June 30, 2017 are:

Employee Category	Employee	Employer
General (including teachers)	6.6%	6.6%

Beloit, Wisconsin

Notes to Basic Financial Statements

June 30, 2017

NOTE B - DETAILED NOTES ON ALL FUNDS (Continued)

d. Pension Liabilities, Pension Expense, and Deferred Outflows of Resources and Deferred Inflows of Resources Related to Pensions

At June 30, 2017, the District reported a liability of \$2,355,073 for its proportionate share of the net pension liability. The net pension liability was measured as of December 31, 2016, and the total pension liability used to calculate the net pension liability was determined by an actuarial valuation as of December 31, 2015 rolled forward to December 31, 2016. No material changes in assumptions or benefit terms occurred between the actuarial valuation date and the measurement date. The District's proportion of the net pension liability was based on the District's share of contributions to the pension plan relative to the contributions of all participating employers. At December 31, 2016, the District's proportion was 0.28572704%, which was a decrease of 0.01199308% from its proportion measured as of December 31, 2015.

For the year ended June 30, 2017, the District recognized pension expense of \$6,200,441.

At June 30, 2017, the District reported deferred outflows of resources and deferred inflows of resources related to pensions from the following sources:

	erred Outflows Resources		erred Inflows Resources
Differences between expected and actual experience	\$ 897,990	\$	7,406,501
Changes in assumptions	2,462,320		-
Net differences between projected and actual			
earnings on pension plan investments	11,722,808		-
Changes in proportion and differences between employer contributions and proportionate share			
of contributions	448,686		-
Employer contributions subsequent to the			
measurement date	 1,305,336	_	
Total	\$ 16,837,140	\$	7,406,501

The \$1,305,336 reported as deferred outflows related to pension resulting from the District's contributions subsequent to the measurement date will be recognized as a reduction of the net pension liability in the year ended June 30, 2018. Other amounts reported as deferred outflows of resources and deferred inflows of resources related to pension will be recognized in pension expense as follows:

Year ended	Deferred Outflows		De	eferred Inflows		
June 30	of Resources		of Resources		C	of Resources
2017	\$	5,628,141	\$	2,364,633		
2018		5,628,141		2,364,633		
2019		4,606,601		2,364,633		
2020		(337,484)		312,602		
2021		6,405				
Total	\$	15,531,804	\$	7,406,501		

Beloit, Wisconsin Notes to Basic Financial Statements June 30, 2017

NOTE B - DETAILED NOTES ON ALL FUNDS (Continued)

e. Actuarial Assumption

The total pension liability in the December 31, 2016, actuarial valuation was determined using the following actuarial assumptions, applied to all periods included in the measurement:

Actuarial Valuation Date: December 31, 2015
Measurement Date of Net Pension Liability (Asset): December 31, 2016

Actuarial Cost Method: Entry Age
Asset Valuation Method: Fair Value
Long-Term Expected Rate of Return: 7.2%
Discount Rate: 7.2%

Salary Increases:

Inflation 3.2% Seniority/Merit 0.2% - 5.6%

Mortality: Wisconsin 2012 Mortality Table

Post-retirement Adjustments* 2.1%

Actuarial assumptions are based upon an experience study conducted in 2015 using experience from 2012 - 2014. The total pension liability for December 31, 2016 is based upon a roll-forward of the liability calculated from the December 31, 2015 actuarial valuation.

Long-term expected Return on Plan Assets. The long-term expected rate of return on pension plan investments was determined using a building-block method in which best-estimate ranges of expected future real rates of return (expected returns, net of pension plan investment expense and inflation) are developed for each major asset class. These ranges are combined to produce the long-term expected rate of return by weighting the expected future real rates of return by the target asset allocation percentage and by adding expected inflation. The target allocation and best estimates of arithmetic real rates of return for each major asset class are summarized in the following table:

		Destination	Long-Term	Long-Term
	Current Asset	Target Asset	Expected Nominal	Expected Real
	Allocation %	Allocation %	Rate of Return %	Rate of Return %
Core Fund Asset Class				
Global Equities	50%	45%	8.3%	5.4%
Fixed Income	24.5%	37%	4.2%	1.4%
Inflation Sensitive Assets	15.5%	20%	4.3%	1.5%
Real Estate	8%	7%	6.5%	3.6%
Private Equity/Debt	8%	7%	9.4%	6.5%
Multi-Asset	4%	4%	6.6%	3.7%
Total Core Fund	110%	120%	7.4%	4.5%
Variable Fund Asset Class				
U.S. Equities	70%	70%	7.6%	4.7%
International Equities	30%	30%	8.5%	5.6%
Total Variable Fund	100%	100%	7.9%	5%

New England Pension Consultants Long Term US CPI (Inflation) Forecast: 2.75%

Asset Allocations are managed within established ranges, target percentages may differ from actual monthly allocations

^{*} No post-retirement adjustment is guaranteed. Actual adjustments are based on recognized investment return, actuarial experience and other factors. The 2.1% is the assumed annual adjustment based on the investment return assumption and the post-retirement discount rate.

Beloit, Wisconsin

Notes to Basic Financial Statements

June 30, 2017

NOTE B - DETAILED NOTES ON ALL FUNDS (Continued)

Single Discount rate. A single discount rate of 7.20% was used to measure the total pension liability. This single discount rate was based on the expected rate of return on pension plan investments of 7.20% and a long term bond rate of 3.78%. Because of the unique structure of WRS, the 7.20% expected rate of return implies that a dividend of approximately 2.1% will always be paid. For purposes of the single discount rate, it was assumed that the dividend would always be paid. The projection of cash flows used to determine this single discount rate assumed that plan member contributions will be made at the current contribution rate and that employer contributions will be made at rates equal to the difference between actuarially determined contribution rates and the member rate. Based on these assumptions, the pension plan's fiduciary net position was projected to be available to make all projected future benefit payments (including expected dividends) of current plan members. Therefore, the long-term expected rate of return on pension plan investments was applied to all periods of projected benefit payments to determine the total pension liability.

Sensitivity of the District's proportionate share of the net pension liability (asset) to changes in the discount rate. The following presents the District's proportionate share of the net pension liability (asset) calculated using the discount rate of 7.20 percent, as well as what the District's proportionate share of the net pension liability (asset) would be if it were calculated using a discount rate that is 1-percentage-point lower (6.20 percent) or 1-percentage-point higher (8.20 percent) than the current rate:

1%	Decrease to	Current	1% Increase to
D	iscount Rate	Discount Rate	Discount Rate
	(6.2%)	(7.2%)	(8.2%)

District's proportionate share of the net pension liability (asset)

\$ 30,982,495 \$ 2,355,073 \$ (19,689,339)

Pension plan fiduciary net position. Detailed information about the pension plan's fiduciary net position is available in separately issued financial statements available at http://etf.wi.gov/publications/cafr.htm.

f. Payable to the WRS

At June 30, 2017, the District reported a payable of \$435,033 for the outstanding amount of contributions to the pension plan for the year ended June 30, 2017.

7. Minimum Fund Balance Policy

The Board of Education has adopted a policy that fund balance in the amount of 18% of general fund expenditures be maintained for cash flow and working capital purposes. The District's unassigned general fund balance of \$17,553,719 exceeds the District's minimum fund balance policy.

Beloit, Wisconsin Notes to Basic Financial Statements June 30, 2017

NOTE C - OTHER INFORMATION

1. Other Postemployment Benefits Other Than Pension Benefits (OPEB)

The District has adopted GASB Statements No. 74, Financial Reporting for Postemployment Benefit Plans Other Than Pension Plans and No. 75, Accounting and Financial Reporting for Postemployment Benefits Other Than Pensions for the year ended June 30, 2017. These statements revised and established new financial reporting requirements for governments that provide their employees with postemployment benefits. Financial statements for the year ended June 30, 2016 have not been restated.

The cumulative effect of this change was to increase the June 30, 2016 net position by \$3,475,269 as follows:

Other postemployment liability
Balance previously reported
Actuarially determined balance
Change in other postemployment liability

\$ 9,632,359 6,157,090

\$ 3,475,269

a. Plan Description

The Plan is a single-employer defined benefit postemployment health plan that covers retired employees of the District. Eligible retired employees have access to group medical, dental and life insurance coverage through the District's group plans. District paid medical benefits are paid for as indicated below. All employees of the District are eligible for the Plan if they meet the following age and service requirements below.

b. Benefits Provided

	Maximum Years of Benefits Eliqibility School Year Retiring					
Classification	Age	Service	2015	2016	2017 or later	Type of benefit
	57	10	5.0	4.0	None	Medical, Dental, Life
Administrators	57	11	5.5	4.0	None	Medical, Dental, Life
	57	12+	6.0	4.0	None	Medical, Dental, Life
Teachers, Educational Assistants, Secretaries	55	15	6.0	4.0	None	Medical
Instructional Support	55	15	6.0	4.0	None	Medical, Life
Administrative Assistant	55	15	6.0	4.0	None	Medical, Dental, Life

The District contributes the employer share of the premium for medical, dental and life insurance for eligible employees. The retiree remains responsible for the employee share of the premium.

c. At June 30, 2017, the following retired employees were covered by the benefit terms:

Administrators	7
All others	128
	135

Beloit, Wisconsin

Notes to Basic Financial Statements

June 30, 2017

NOTE C - OTHER INFORMATION (Continued)

d. Contributions

The District contributes a portion of the premium for medical, dental and life insurance for eligible employees as indicated by the plan that retired on or before June 30, 2016. The retiree remains responsible for the employee share of the premium.

e. Net OPEB Liability

The District's net OPEB liability was measured as of June 30, 2017, and the total OPEB liability used to calculate the net OPEB liability was determined by an actuarial valuation as of that date.

Actuarial Assumptions. The total OPEB liability in the June 30, 2017 actuarial valuation was determined using the following actuarial assumptions, applied to all periods included in the measurement, unless otherwise specified:

Discount Rate: 4.0 percent Salary Increases: 2.0 percent Investment Rate of Return: 4.0 percent

2017 - 3.8 percent

Healthcare cost trend rates: 2018,2019 - 6.5 percent 2020,2021 - 6.0 percent

2022 - 5.5 percent

Mortality rates are the same as those used in the December 31, 2014 Wisconsin Retirement System's annual report.

The actuarial assumptions used in the June 30, 2017 valuation were based on the results of an actuarial experience study for the period July 1, 2016 - June 30 2017.

The long-term expected rate of return on OPEB plan investments was valued at 4.00%. The 20 year tax-exempt AA Municipal bond rate as of the measurement date was used for all years of benefit payments.

Discount rate. The discount rate used to measure the total OPEB liability was 4.00 percent. The projection of cash flows used to determine the discount rate assumed that District contributions will be made at rates equal to the actuarially determined contribution rates. Based on those assumptions, the OPEB plan's fiduciary net position was projected to be available to make all projected OPEB payments for current active and inactive employees. Therefore, the long-term expected rate of return on OPEB plan investments was applied to all periods of projected benefit payments to determine the total OPEB liability.

Beloit, Wisconsin

Notes to Basic Financial Statements

June 30, 2017

NOTE C - OTHER INFORMATION (Continued)

f. Changes in the Net OPEB Liability

Liability Net Position Liability (a) (b) (a) - (b) Balance at July 1, 2016 Changes for the year:	1_	Inc	e)	
(a) (b) (a) - (b) Balance at July 1, 2016 Changes for the year:		Total OPEB	Plan Fiduciary	Net OPEB
Balance at July 1, 2016 \$ 9,135,938 \$ 2,978,848 \$ 6,157,09 Changes for the year:		Liability	Net Position	Liability
Changes for the year:		(a)	(b)	(a) - (b)
	e at July 1, 2016	\$ 9,135,938	\$ 2,978,848	\$ 6,157,090
Sorvice cost	es for the year:			
Service cost	rvice cost	-	-	-
Interest 365,438 - 365,43	erest	365,438	-	365,438
Differences between expected and	erences between expected and			
actual experience	actual experience	-	-	-
Contributions - employer - 2,319,644 (2,319,644)	ntributions - employer	-	2,319,644	(2,319,644)
Net investment income - 115,790 (115,79	investment income	-	115,790	(115,790)
Benefit payments (2,016,574) (2,016,574) -	nefit payments	(2,016,574)	(2,016,574)	-
Administrative expense	ministrative expense	-	-	-
Net changes (1,651,136) 418,860 (2,069,99	Net changes	(1,651,136)	418,860	(2,069,996)
Balance at June 30, 2017 \$ 7,484,802 \$ 3,397,708 \$ 4,087,09	e at June 30, 2017	\$ 7,484,802	\$ 3,397,708	\$ 4,087,094

Sensitivity of the net OPEB liability to changes in the discount rate and healthcare cost trend rates. The following presents the net OPEB liability of the District, as well as what the District's net OPEB liability would be if it were calculated using a discount rate that is 1-percentage-point lower (3.00 percent) or 1-percentage-point higher (5.00 percent) than the current rate:

1%	Decrease to		Current	1%	Increase to
Di	scount Rate	Di	scount Rate	Di	scount Rate
	(3.00%)		(4.00%)		(5.00%)
\$	4,179,699	\$	4,087,094	\$	3,997,979

Net OPEB Liability

Sensitivity of the net OPEB liability to changes in the healthcare cost trend rates. The following presents the net OPEB liability of the District, as well as what the District's net OPEB liability would be if it were calculated using healthcare cost trend rates that are 1-percentage-point lower (2.8 percent) or 1-percentage-point higher (4.8 percent) than the current healthcare cost trend rates:

		He	althcare Cost		
19	% Decrease	1	rend Rates	1	% Increase
	(2.8%)		(3.8%)		(4.8%)
\$	3,996,855	\$	4,087,094	\$	4,179,049

Net OPEB liability

OPEB plan fiduciary net position. Information about the OPEB plan's fiduciary net position is presented in the Employee Benefit Trust Fund in these financial statements.

g. OPEB Expense and Deferred Outflows of Resources and Deferred Inflows of Resources Related to OPEB

For the year ended June 30, 2017, the District recognized OPEB expense of \$249,648. At June 30, 2017, the District did not report any deferred outflows of resources and deferred inflows of resources related to OPEB.

Beloit, Wisconsin Notes to Basic Financial Statements June 30, 2017

NOTE C - OTHER INFORMATION (Continued)

h. Payable to the OPEB Plan

At June 30, 2017, the District reported a payable of \$0 for the outstanding amount of contributions to the Plan required for the year ended June 30, 2017.

2. Self-Funded Insurance Program

On December 1, 1983 the District established a self-funded health and dental plan for its employees. The plan administrators are responsible for the approval, processing, and payments of claims, after which they bill the District for reimbursement. The District is also responsible for a monthly administrative fee. The Plan reports on a fiscal year ending June 30, 2017.

Accounting and budgeting requirements for the Plan are established by the Wisconsin Department of Public Instruction. Currently, the Plan is accounted for in the General Fund of the District.

As part of the health care coverage of the Plan, the District purchases stop-loss coverage, which pays claims in excess of \$250,000 per individual and/or 125% of the annual estimated claims as provided by Prairie States and Restat. The District has no stop-loss coverage for dental care coverage of the Plan.

At June 30, 2017 the District reported a liability of \$1,198,330, which represents reported and unreported claims which were incurred on or before June 30, 2017, but were not paid by the District as of that date. The amounts not reported to the District were determined by the Plan administrator. Change in the claims liability for the year ended June 20, 2017 is as follows:

		Current Year		
		Claims and		
	Liability	Changes in	Claim	Liability
	July 1	Estimates	Payments	June 30
2017	\$ 1,246,312	\$ 11,646,754	\$ 11,694,736	\$ 1,198,330
2016	1,661,109	10,729,656	11,144,453	1,246,312

3. Risk Management

The District is exposed to various risks of loss related to torts; theft of, damage to and destruction of assets; errors and omissions; and natural disasters for which the government carries commercial insurance. The District completes an annual review of its insurance coverage to ensure adequate coverage.

4. Contingencies

- a. The District participates in a number of federal and state assisted grant programs. These programs are subject to program compliance audits by the grantors or their representatives. Accordingly, the District's compliance with applicable grant requirements will be established at some future date. The amount, if any, of expenditures which may be disallowed by the granting agencies cannot be determined at this time although the District expects such amounts, if any, to be immaterial.
- b. From time to time, the District is party to other various pending claims and legal proceedings. Although the outcome of such matters cannot be forecast with certainty, it is the opinion of management and legal counsel that the likelihood is remote that any such claims or proceedings will have a material adverse effect on the District's financial position or results of operations.

Beloit, Wisconsin Notes to Basic Financial Statements June 30, 2017

NOTE C - OTHER INFORMATION (Continued)

5. Limitation on School District Revenues

Wisconsin Statutes limit the amount of revenues a school district may derive from general school aids and property taxes unless a higher amount is approved by a referendum.

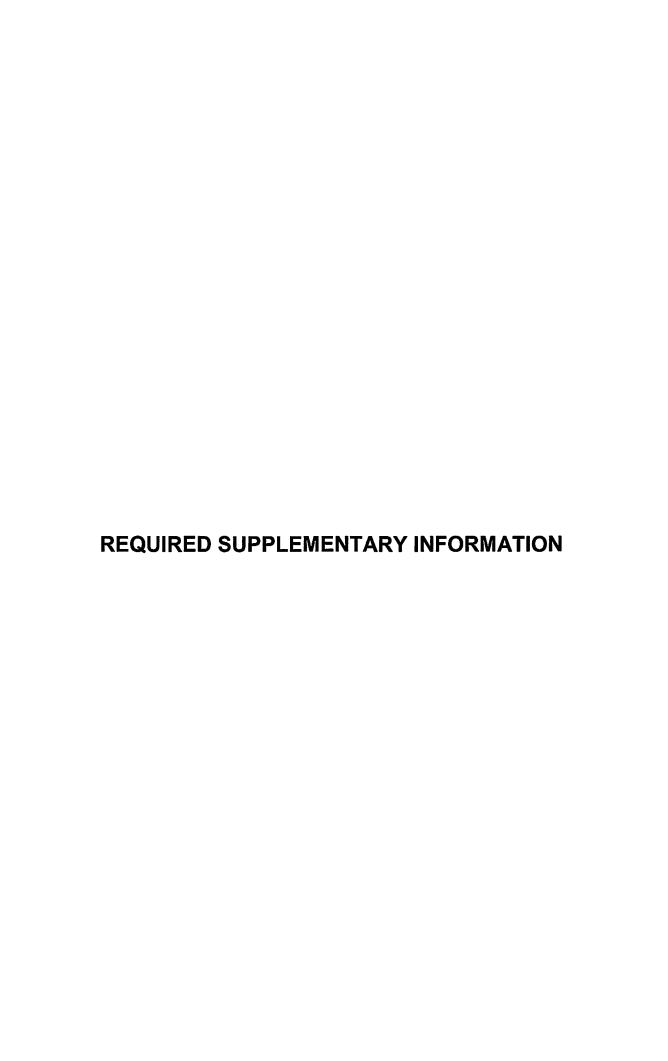
This limitation does not apply to revenue needed for payment of any general obligation debt service (including refinanced debt) authorized by either of the following:

- a. A resolution of the school board or by referendum prior to August 12, 1993.
- b. A referendum on or after August 12, 1993.

6. Prior Period Adjustment

The District's June 30, 2016 financial statements reported an addition of capital assets for a lease agreement but did not report a corresponding lease liability for the lease. For June 30, 2017, the District reported a prior period adjustment of \$3,928,629 to record a liability for the lease.

The prior period adjustment did not affect the District's fund financial statements as of June 30, 2016.



Beloit, Wisconsin

Schedule of Revenues, Expenditures and Changes in Fund Balance Budget and Actual

General Fund - Budgetary Basis For the Year Ended June 30, 2017

				Variance with
				Final Budget -
	Budgeted	d Amounts	Actual	Positive
	Original	Final	Amounts	(Negative)
Revenues				
Property taxes	\$ 7,846,363	\$ 7,846,363	\$ 7,846,363	\$ -
Other local sources	918,522	965,307	1,095,721	130,414
Interdistrict sources	1,182,347	1,338,347	1,153,309	(185,038)
State sources	69,460,941	69,597,934	69,771,823	173,889
Federal sources	6,183,454	6,334,758	5,604,237	(730,521)
Other sources	261,267	262,267	253,921	(8,346)
Total Revenues	85,852,894	86,344,976	85,725,374	(619,602)
Total Nevenues	00,002,094	00,344,970	00,720,074	(019,002)
Expenditures				
Instruction				
Regular instruction	32,059,847	32,085,907	31,091,423	994,484
Vocational instruction	1,790,708	1,789,024	1,685,480	103,544
Other instruction	5,932,586	5,935,225	5,513,584	421,641
Total Instruction	39,783,141	39,810,156	38,290,487	1,519,669
Support Services		•		· · ·
Pupil services	3,874,615	3,908,937	3,589,206	319,731
Instructional staff services	4,073,403	4,268,723	3,997,874	270,849
General administration services	1,301,101	1,425,313	1,521,143	(95,830)
School administration services	4,086,173	4,067,906	4,064,302	3,604
Business services	1,193,860	1,208,184	1,107,810	100,374
Operation and maintenance of plant	10,948,378	10,976,338	10,469,554	506,784
Pupil transportation services	1,431,921	1,466,833	1,295,544	171,289
Central services	2,571,901	2,555,801	2,147,118	408,683
Insurance	563,909	563,909	589,519	(25,610)
Other support services	132,708	152,954	213,076	(60,122)
Total Support Services	30,177,969	30,594,898	28,995,146	1,599,752
Debt Service	4 705 004	4 705 004	4 740 400	(45.004)
Principal	1,725,221	1,725,221	1,740,482	(15,261)
Interest	34,388	34,388	19,125	15,263
Total Debt Service	1,759,609	1,759,609	1,759,607	2
Non-program	4 700 554	E 500 404	4 700 407	047.007
General tuition payments	4,783,554	5,580,494	4,733,107	847,387
Adjustments and refunds	179,474	66,100	11,900	54,200
Other non-program	335,349	335,349	331,688	3,661
Total Non-program	5,298,377	5,981,943	5,076,695	905,248
Total Expenditures	77,019,096	78,146,606	74,121,935	4,024,671
Excess of Revenues Over Expenditures	8,833,798	8,198,370	11,603,439	3,405,069
Other Financing Sources (Uses)				
Capital leases	_	_	161,815	161,815
Sale of capital assets	62,000	62,000	54,274	(7,726)
Transfers out	(8,895,798)	(8,247,798)	(7,713,850)	533,948
Total Other Financing Sources (Uses)	(8,833,798)	(8,185,798)	(7,497,761)	688,037
Net Change in Fund Balances	(0,000,.00)	12,572	4,105,678	4,093,106
-	12 EEO 220		, ,	4,033,100
Fund Balance - Beginning of Year	13,569,229	13,569,229	13,569,229	-
Fund Balance - End of Year	\$ 13,569,229	\$ 13,581,801	\$ 17,674,907	\$ 4,093,106

The notes to the required supplementary information are an integral part of this statement.

Beloit, Wisconsin

Schedule of Revenues, Expenditures and Changes in Fund Balance Budget and Actual

Special Education Fund - Budgetary Basis For the Year Ended June 30, 2017

			Amounts	Actual	Variance with Final Budget - Positive
_		Original	Final	Amounts	(Negative)
Revenues	•	450.000	•	•	
Interdistrict sources	\$	156,000	\$ -	\$ -	\$ -
Intermediate sources		15,000	17,000	6,327	(10,673)
State sources		3,105,192	3,105,192	2,978,783	(126,409)
Federal sources	2	2,297,029	2,297,029	1,955,506	(341,523)
Other sources		-	-	369	369
Total Revenues		5,573,221	5,419,221	4,940,985	(478,236)
Expenditures					
Instruction					
Special education instruction	8	3,726,990	8,905,678	8,503,327	402,351
Other instruction		44,023	44,023	41,389	2,634
Total Instruction		3,771,013	8,949,701	8,544,716	404,985
Support Services	-				_
Pupil services	2	2,580,316	2,483,294	2,164,548	318,746
Instructional staff services		722,180	716,947	654,106	62,841
Operation and maintenance of plant		1,500	1,500	518	982
Pupil transportation services		829,017	929,317	898,438	30,879
Total Support Services		4,133,013	4,131,058	3,717,610	413,448
Non-program					
Special education tuition payments	•	1,559,000	580,267	376,057	204,210
Total Expenditures	14	4,463,026	13,661,026	12,638,383	1,022,643
Excess of Revenues Under Expenditures	(8	3,889,805)	(8,241,805)	(7,697,398)	544,407
Other Financing Sources					
Transfers in	8	8,889,805	8,241,805	7,697,398	(544,407)
Net Change in Fund Balances		-	-	-	-
Fund Balance - Beginning of Year		-	-	-	
Fund Balance - End of Year	_\$	<u> </u>	\$ <u>-</u>	\$ -	\$ -

The notes to the required supplementary information are an integral part of this statement.

Beloit, Wisconsin Schedule of Changes in Net OPEB Liability and Related Ratios Last 10 Fiscal Years

	2017
Total OPEB Liability	
Service cost	\$ -
Interest	365,438
Benefit payments	(2,016,574)
Changes of benefit terms	-
Differences between expected and actual experience Changes of assumptions	-
Net change in total OPEB liability	 (1,651,136)
Total OPEB liability - beginning	9,135,938
Total OPEB liability - beginning	 9,100,900
Total OPEB liability - ending (a)	\$ 7,484,802
Plan Fiduciary Net Position	
Contributions - Employer	\$ 2,319,644
Net investment income	115,790
Benefit payments	(2,016,574)
Administrative expenses	 -
Net change in plan fiduciary net position	418,860
Plan fiduciary net position - beginning	 2,978,848
Plan fiduciary net position - ending (b)	\$ 3,397,708
District's net OPEB liability - ending (a) - (b)	\$ 4,087,094
Plan fiduciary net position as a percentage of the total OPEB liability	45%
Covered-employee payroll	\$ 37,546,638
District's net OPEB liability as a percentage of covered-employee payroll	11%

^{*} The amounts presented for each fiscal year were determined as of the current fiscal year end. Amounts for prior years were not available.

The notes to the required supplementary information are an integral part of this schedule.

Beloit, Wisconsin
Schedule of Employer Contributions
Other Postemployment Benefits
Last 10 Fiscal Years

		2017
Actuarially determined contribution (ADC)	\$	680,949
Contributions in relation to the ADC		680,949
Contribution deficiency (excess)	\$	
Covered-employee payroll	\$	37,546,638
Contributions as a percentage of covered-employee payroll		1.81%
Key Methods and Assumption Used to Calculate ADC		
Actuarial cost method	Entry A	Age Normal
Asset valuation method	Market	t Value
Amortization method	8 year	Level Dollar
Discount rate	4.00%	
Asset Earnings Rate	4.00%	

^{*} The amounts presented for each fiscal year were determined as of the current fiscal year end. Amounts for prior years were not available.

The notes to the required supplementary information are an integral part of this schedule.

Beloit, Wisconsin

Schedule of Proportionate Share of the Net Pension Liability (Asset)
Wisconsin Retirement System
Last 10 Fiscal Years

Fiscal Year Ending	Proportion of the Net Pension Liability (Asset)	S	roportionate hare of the let Pension ability (Asset)	Covered - Employee Payroll	Proportionate Share of the Net Pension Liability (Asset) as a Percentage of Covered Payroll	Plan Fiduciary Net Position as a Percentage of the Total Pension Liability (Asset)
6/30/15	0.30392600%	\$	(7,465,264)	\$ 40,219,358	18.56%	102.74%
6/30/16	0.29772012%		4,837,894	42,044,113	11.51%	98.20%
6/30/17	0.28572704%		2,355,073	39,495,041	5.96%	99.12%

Schedule of Contributions Wisconsin Retirement System Last 10 Fiscal Years

Fiscal Year Ending	Relation to Contractually Contractua cal Required Required		ntributions in elation to the ontractually Required ontributions	De	ntribution ficiency excess)	Covered - Employee Payroll	Contributions as a Percentage of Covered - Employee Payroll		
6/30/15	\$	2,815,492	\$	2,815,492	\$	-	\$ 40,219,358	7.00%	
6/30/16		2,863,638		2,863,638		-	42,044,113	6.81%	
6/30/17		2,606,673		2,606,673		-	39,495,041	6.60%	

The notes to the required supplementary information are an integral part of this schedule.

Beloit, Wisconsin

Notes to Required Supplementary Information
For the Year Ended June 30, 2017

NOTE A - GOVERNMENTAL ACCOUNTING STANDARDS BOARD STATEMENT NOS. 74 AND 75

The District implemented GASB Statement No. 74, Financial Reporting for Postemployment Benefit Plans Other Than Pension Plans and Statement No. 75, Accounting and Financial Reporting for Postemployment Benefits Other Than Pensions for the fiscal year ended June 30, 2017. Information for prior years is not available.

NOTE B - WISCONSIN RETIREMENT SYSTEM

There were no changes of benefit terms or assumptions for any participating employer in the WRS.

The amounts reported for each fiscal year were determined as of the calendar year-end that occurred within the prior fiscal year. The District is required to present the last ten fiscal years of data; however accounting standards allow the presentation of as many years as are available until ten fiscal years are presented.

NOTE C - BUDGETS AND BUDGETARY ACCOUNTING

Operating budgets are adopted each fiscal year for all governmental funds in accordance with Section 65.90 of the Wisconsin Statutes using the budgetary accounting procedures prescribed by the Wisconsin Department of Public Instruction (DPI). The DPI requires the District to separate special education revenues and expenditures from other general fund amounts. Budgetary expenditure control is exercised at the function level. Reported budget amounts are as originally adopted or as amended by Board of Education resolution.

The District follows these procedures in establishing the budgetary data reflected in the basic financial statements:

- Based upon requests from District staff, District administration recommends budget proposals to the Board of Education.
- The Board of Education prepares a proposed budget including proposed expenditures and the means of financing them for the July 1 through June 30 fiscal year.
- A public notice is published containing a summary of the budget and identifying the time and place where a public hearing will be held on the proposed budget.
- Pursuant to the public budget hearing, the Board of Education may make alterations to the proposed budget.
- Once the Board of Education (following the public hearing) adopts the budget, no changes may be made in the amount of tax to be levied or in the amount of the various appropriations and the purposes of such appropriations unless authorized by a 2/3 vote of the entire Board of Education.
- Appropriations lapse at year end unless authorized as a carryover by the Board of Education. The
 portion of fund balance representing carryover appropriations is reported as a committed or assigned
 fund balance in the fund financial statements.
- Encumbrance accounting, under which purchase orders, contracts, and other commitments for the expenditure of monies are recorded in order to reserve that portion of the applicable appropriation, is employed as an extension of formal budgetary control in the governmental funds.

The District did not have any material violation of legal or contractual provisions for the fiscal year ended June 30, 2017.

Beloit, Wisconsin


Notes to Required Supplementary Information (Continued)

For the Year Ended June 30, 2017

NOTE C - BUDGETS AND BUDGETARY ACCOUNTING (Continued)

Budgetary information is derived from the annual operating budget and is presented in accordance with generally accepted accounting principles, except the District adopts a separate budget for the special education special revenue fund. An explanation of the differences between Revenues, Expenditures, and Other Financing Sources (Uses) for funds on a budgetary fund basis and a GAAP basis is summarized below:

Special ral Education nd Fund
25,374 \$ 4,940,985
40,985 (4,940,985)
66,359 -
21,935 12,638,383
38,383 (12,638,383)
60,318 -
03,439 (7,697,398)
97,398) 7,697,398
06,041 -
97,761) 7,697,398
97,398 (7,697,398)
99,637 -
05,678 -
69,229 -
74,907 \$ -



SCHOOL DISTRICT OF BELOIT

Beloit, Wisconsin

Combining Balance Sheet

Nonmajor Governmental Funds

June 30, 2017

		Spe	ecia	Revenue Fu	Funds			Debt Service				
		Special					Non-					tal Nonmajor
	F	Revenue		Food	Co-operative		Referendum		Referendum		Governmental	
	Tr	Trust Fund		Service		Program		bt Service	Debt Service			Funds
ASSETS												
Cash and investments Receivables	\$	226,631	\$	2,848,761	\$	6,733	\$	658,155	\$	999,494	\$	4,739,774
Accounts		100		2,877		1,490		6,625		_		11,092
Due from other governments		_		227,602		· -		· <u>-</u>		-		227,602
Inventory		-		47,374		•		-		-		47,374
TOTAL ASSETS	_\$_	226,731	\$	3,126,614	\$_	8,223	\$	664,780	\$	999,494	\$	5,025,842
LIABILITIES AND FUND BALANCES Liabilities												
Accounts payable	\$	11,990	\$	216,790	\$	131	\$	-	\$	_	\$	228.911
Due to other funds	•	3,538	Ψ	270,411	•	8.092	•	_	*	_	•	282,041
Unearned revenues		-		13,564		-		_		-		13,564
Total Liabilities		15,528		500,765		8,223						524,516
Fund Balances Nonspendable												
Inventory Restricted		-		47,374		-		-		-		47,374
Debt service		-		-		_		664,780		999,494		1,664,274
Donor restricted		211,203		_		-		-		-		211,203
Nutrition service		-		2,578,475		-		-		-		2,578,475
Total Fund Balances		211,203		2,625,849		-		664,780		999,494		4,501,326
TOTAL LIABILITIES AND												
FUND BALANCES	\$	226,731	\$_	3,126,614	\$	8,223	\$	664,780	\$	999,494	\$	5,025,842

Beloit, Wisconsin
Combining Statement of Revenues, Expenditures and Changes in Fund Balances
Nonmajor Governmental Funds
For the Year Ended June 30, 2017

	Spe	cial Revenue F	unds	Debt S	Total	
	Special			Non-		Nonmajor
	Revenue	Food	Co-operative	Referendum	Referendum	Governmental
	Trust Fund	Service	Program	Debt Service	Debt Service	Funds
Revenues		· · · · · ·		· · · · · · · · · · · · · · · · · · ·		·
Property taxes	\$ -	\$ -	\$ -	\$ 833,318	\$ 4,531,540	\$ 5,364,858
Other local sources	226,022	86,882	12,004	44,000	12,124	381,032
Interdistrict sources	-	-	40,990	-	-	40,990
Intermediate sources	-	-	5,272	-	-	5,272
State sources	-	95,049	-	-	-	95,049
Federal sources	-	4,887,100	-	-	-	4,887,100
Other sources	_	_	-	-	60,805	60,805
Total Revenues	226,022	5,069,031	58,266	877,318	4,604,469	10,835,106
Expenditures						
Instruction						
Regular instruction	3,468	-	-	-	-	3,468
Vocational instruction	3,172	-	1,875	-	-	5,047
Other instruction	184,047	-	62,126	-	-	246,173
Total Instruction	190,687	-	64,001	-	-	254,688
Support Services	•		•			
Business services	-	19,460	-	-	-	19,460
Operation and maintenance of plant	-	51,605	-	-	-	51,605
Pupil transportation services	36,243	-	10,717	-	-	46,960
Food services	-	4,349,311		-	-	4,349,311
Total Support Services	36,243	4,420,376	10,717	-	-	4,467,336
Debt Service						
Principal	-	-	-	607,054	2,960,000	3,567,054
Interest	_	-	-	287,287	1,674,088	1,961,375
Total Debt Service	-	-	•	894,341	4,634,088	5,528,429
Total Expenditures	226,930	4,420,376	74,718	894,341	4,634,088	10,250,453
Excess of Revenues Over						
(Under) Expenditures	(908)	648,655	(16,452)	(17,023)	(29,619)	584,653
Other Financing Sources						
Transfers in		-	16,452	•	-	16,452
Net Change in Fund Balances	(908)	648,655	-	(17,023)	(29,619)	601,105
Fund Balances - Beginning of Year	212,111	1,977,194	-	681,803	1,029,113	3,900,221
Fund Balances - End of Year	\$ 211,203	\$ 2,625,849	\$	\$ 664,780	\$ 999,494	\$ 4,501,326

Beloit, Wisconsin Schedule of Changes in Assets and Liabilities Pupil Activity Funds For the Year Ended June 30, 2017

		Balance 7/1/16	Additions	Deletions	Balance 6/30/17
ASSETS					
Cash and cash equivalents	_\$	82,946	\$ 105,985	\$ 97,532	\$ 91,399
LIABILITIES					
Accounts payable	\$	5,118	\$ 9,685	\$ 5,118	\$ 9,685
Due to student organizations					
Elementary Schools		5,573	207	1,604	4,176
Middle School		14,048	21,206	18,900	16,354
High School		58,207	74,887	 71,910	 61,184
TOTAL LIABILITIES	\$	82,946	\$ 105,985	\$ 97,532	\$ 91,399

ADDITIONAL INDEPENDENT AUDITORS' REPORT FOR BASIC FINANCIAL STATEMENTS



INDEPENDENT AUDITORS' REPORT ON INTERNAL CONTROL OVER FINANCIAL REPORTING AND ON COMPLIANCE AND OTHER MATTERS BASED ON AN AUDIT OF FINANCIAL STATEMENTS PERFORMED IN ACCORDANCE WITH GOVERNMENT AUDITING STANDARDS

To the Board of Education School District of Beloit Beloit, Wisconsin

We have audited, in accordance with the auditing standards generally accepted in the United States of America and the standards applicable to financial audits contained in *Government Auditing Standards* issued by the Comptroller General of the United States, the financial statements of the governmental activities, each major fund, and the aggregate remaining fund information of the School District of Beloit, as of and for the year ended June 30, 2017, and the related notes to the financial statements, which collectively comprise the School District of Beloit's basic financial statements, and have issued our report thereon which included emphasis of matter paragraph as indicated on page 2 dated November 28, 2017.

Internal Control Over Financial Reporting

In planning and performing our audit of the financial statements, we considered the School District of Beloit's internal control over financial reporting (internal control) to determine the audit procedures that are appropriate in the circumstances for the purpose of expressing our opinions on the financial statements, but not for the purpose of expressing an opinion on the effectiveness of the School District of Beloit's internal control. Accordingly, we do not express an opinion on the effectiveness of the School District of Beloit's internal control.

A deficiency in internal control exists when the design or operation of a control does not allow management or employees, in the normal course of performing their assigned functions, to prevent, or detect and correct, misstatements on a timely basis. A material weakness is a deficiency, or combination of deficiencies, in internal control, such that there is a reasonable possibility that a material misstatement of the District's financial statements will not be prevented, or detected and corrected on a timely basis. A significant deficiency is a deficiency, or a combination of deficiencies, in internal control that is less severe than a material weakness, yet important enough to merit attention by those charged with governance.

Our consideration of internal control was for the limited purpose described in the first paragraph of this section and was not designed to identify all deficiencies in internal control that might be material weaknesses or significant deficiencies. Given these limitations, during our audit we did not identify any deficiencies in internal control that we consider to be material weaknesses. However, material weaknesses may exist that have not been identified.

Compliance and Other Matters

As part of obtaining reasonable assurance about whether the School District of Beloit's financial statements are free from material misstatement, we performed tests of its compliance with certain provisions of laws, regulations, contracts, and grant agreements, noncompliance with which could have a direct and material effect on the determination of financial statement amounts. However, providing an opinion on compliance with those provisions was not an objective of our audit, and accordingly, we do not express such an opinion. The results of our tests disclosed no instances of noncompliance or other matters that are required to be reported under *Government Auditing Standards*.

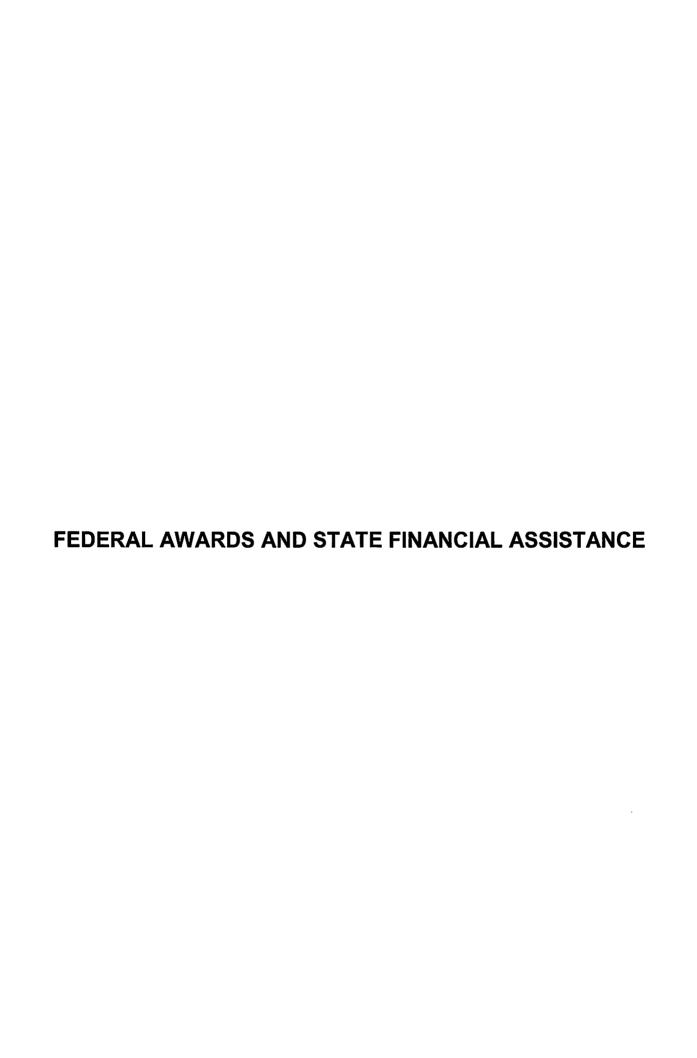
Purpose of this Report

The purpose of this report is solely to describe the scope of our testing of internal control and compliance and the results of that testing, and not to provide an opinion on the effectiveness of School District of Beloit's internal control or on compliance. This report is an integral part of an audit performed in accordance with *Government Auditing Standards* in considering the School District of Beloit's internal control and compliance. Accordingly, this communication is not suitable for any other purpose.

Certified Public Accountants Green Bay, Wisconsin

S. Such se

November 28, 2017





INDEPENDENT AUDITORS' REPORT ON COMPLIANCE FOR EACH MAJOR FEDERAL AND STATE PROGRAM AND ON INTERNAL CONTROL OVER COMPLIANCE REQUIRED BY THE UNIFORM GUIDANCE AND THE STATE SINGLE AUDIT GUIDELINES

To the Board of Education School District of Beloit Beloit, Wisconsin

Report on Compliance for Each Major Federal and State Program

We have audited School District of Beloit's compliance with the types of compliance requirements described in the *U. S. Office of Management and Budget (OMB) Compliance Supplement* and the *State Single Audit Guidelines* issued by the Wisconsin Department of Administration that could have a direct and material effect on each of School District of Beloit's major federal and state programs for the year ended June 30, 2017. School District of Beloit's major federal and state programs are identified in the summary of auditors' results section of the accompanying schedule of findings and questioned costs.

Management's Responsibility

Management is responsible for compliance with federal and state statutes, regulations, and the terms and conditions of its federal and state awards applicable to its federal and state programs.

Auditors' Responsibility

Our responsibility is to express an opinion on compliance for each of School District of Beloit's major federal and state programs based on our audit of the types of compliance requirements referred to above. We conducted our audit of compliance in accordance with auditing standards generally accepted in the United States of America; the standards applicable to financial audits contained in *Government Auditing Standards*, issued by the Comptroller General of the United States; the audit requirements of Title 2 U.S. *Code of Federal Regulations* Part 200, *Uniform Administrative Requirements, Cost Principles, and Audit Requirements for Federal Awards* (Uniform Guidance), and the *State Single Audit Guidelines* issued by the Wisconsin Department of Administration. Those standards, the Uniform Guidance and the *State Single Audit Guidelines* require that we plan and perform the audit to obtain reasonable assurance about whether noncompliance with the types of compliance requirements referred to above that could have a direct and material effect on a major federal or state program occurred. An audit includes examining, on a test basis, evidence about School District of Beloit's compliance with those requirements and performing such other procedures as we considered necessary in the circumstances.

We believe that our audit provides a reasonable basis for our opinion on compliance for each major federal and state program. However, our audit does not provide a legal determination of School District of Beloit's compliance.

Opinion on Each Major State Program

In our opinion, School District of Beloit complied, in all material respects, with the types of compliance requirements referred to above that could have a direct and material effect on each of its major federal and state programs for the year ended June 30, 2017.

Report on Internal Control Over Compliance

Management of School District of Beloit is responsible for establishing and maintaining effective internal control over compliance with the types of compliance requirements referred to above. In planning and performing our audit of compliance, we considered School District of Beloit's internal control over compliance with the types of requirements that could have a direct and material effect on each major federal or state program to determine the auditing procedures that are appropriate in the circumstances for the purpose of expressing an opinion on compliance for each major federal or state program and to test and report on internal control over compliance in accordance with the Uniform Guidance and the *State Single Audit Guidelines*, but not for the purpose of expressing an opinion on the effectiveness of internal control over compliance. Accordingly, we do not express an opinion on the effectiveness of the School District of Beloit's internal control over compliance.

A deficiency in internal control over compliance exists when the design or operation of a control over compliance does not allow management or employees, in the normal course of performing their assigned functions, to prevent, or detect and correct, noncompliance with a type of compliance requirement of a federal or state program on a timely basis. A material weakness in internal control over compliance is a deficiency, or combination of deficiencies, in internal control over compliance, such that there is a reasonable possibility that material noncompliance with a type of compliance requirement of a federal or state program will not be prevented, or deficiency, or a combination of deficiencies, in internal control over compliance with a type of compliance requirement of a federal or state program that is less severe than a material weakness in internal control over compliance, yet important enough to merit attention by those charged with governance.

Our consideration of internal control over compliance was for the limited purpose described in the first paragraph of this section and was not designed to identify all deficiencies in internal control over compliance that might be material weaknesses or significant deficiencies. We did not identify any deficiencies in internal control over compliance that we consider to be material weaknesses. However, material weaknesses may exist that have not been identified.

The purpose of this report on internal control over compliance is solely to describe the scope of our testing of internal control over compliance and the results of that testing based on the requirements of the Uniform Guidance and the *State Single Audit Guidelines*. Accordingly, this report is not suitable for any other purpose.

Certified Public Accountants Green Bay, Wisconsin

. Lunch Sc

November 28, 2017

SCHOOL DISTRICT OF BELOIT Beloit, Wisconsin Schedule of Expenditures of Federal Awards For the Year Ended June 30, 2017

		T	T	T	Davis -		1	
			Bass Theorem	(4	Revenues	A	4	
			Pass-Through	(Accrued)		Accrued		
			Entity	Deferred	Cash	(Deferred)		
	CFDA	Pass-Through	Identifying	Revenue	Received	Revenue	Total	Subrecipient
Grantor Agency/Federal Program Title	Number	Agency	Number	7/1/2016	(Refunded)	6/30/2017	Expenditures	Payment
U.S. DEPARTMENT OF AGRICULTURE								
Child Nutrition Cluster								
	10.553	WI DPI	2017-530413-SB-546	¢ (400.504)	¢ 4 506 400	e 20.204	£ 4.400.400	•
School Breakfast Program	10.553	WIDPI	2017-530413-55-546	\$ (189,594)	\$ 1,586,489	\$ 36,301	\$ 1,433,196	a -
National School Lunch Program	10.555	WI DPI	2017-530413-NSL-547	(409,002)	3,111,926	73,517	2,776,441	_
National School Lunch Program	10.555	WI DPI	Unknown	-	246,583		246,583	-
National School Lunch Program	10.555	WI DPI	2017-530413-NSL-Snacks-566		70,386		70,386	_
Total National School Lunch Program				(409,002)	3,428,895	73,517	3,093,410	
<u>-</u>								
Summer Food Service Program for Children	10.559	WI DPI	2017-530413-SFSP-586	(59,074)	172,045	66,808	179,779	
Total Child Nutrition Cluster				(657,670)	5,187,429	176,626	4,706,385	<u> </u>
Fresh Fruit and Vegetable Program	10.582	WI DPI	2017-530413-FF&V-376	(30,337)	155,703	50,975	176,341	-
Total U.S. Department of Agriculture				(688,007)	5,343,132	227,601	4,882,726	•
·								
U.S. DEPARTMENT OF EDUCATION								
Title I Grants to Local Educational Agencies	84.010	WI DPI	17-530413-Title I-141	(488,713)	2,763,879	711,817	2,986,983	•
Title I Grants to Local Educational Agencies	84.010	WI DPI	2017-530413-Focus-145		7,927	-	7,927	-
Total Title I Grants to Local Educational Agencies				(488,713)	2,771,806	711,817	2,994,910	
Special Education Cluster (IDEA)								
Special Education Grants to States	84.027	WI DPI	2017-530413-IDEA-341	(197,265)	1.395.962	320.396	1.519.093	_
Special Education Preschool Grants	84.173	WI DPI	17-530413-Pre-S-347	(24,174)	76,077	19.024	70,927	-
Total Special Education Cluster (IDEA)	•			(221,439)	1,472,039	339,420	1,590,020	
Career and Technical Education – Basic Grants to States	84.048	WI DPI	2017-530413-CP-CTE-400	(7,861)	39,995	69,212	101,346	-
	84.184L	WI DPI	Materia		492.901	98.576	591,477	
Safe and Drug-Free Schools and Communities National Programs	84.196	WI DPI	Unknown 2017-530413-Homeless-335	/E ODE\	492,901	21,196	591,477 58,099	•
Education for Homeless Children and Youth				(5,985)				•
Twenty-First Century Community Learning Centers	84.287	WI DPI	17-530413-367-CLC	(64,380)	455,014	121,691	512,325	-
English Language Acquisition State Grants	84.365	WI DPI	17-530413-Title III A-391	(16,837)	116,053	11,312	110,528	-
Improving Teacher Quality State Grants	84.367	WI DPI	17-530413-Title II-365	(81,238)	490,494	133,007	542,263	-
Total U.S. Department of Education				(886,453)	5,881,190	1,506,231	6,500,968	
U.S. DEPARTMENT OF HEALTH AND HUMAN SERVICES								
Cooperative Agreements to Promote Adolescent Health through School Based								
HIV/STD Prevention and School-Based Surveillance	93.079	WI DPI	2016-17-530413-WILY-334	(451)	4,666	1,558	5,773	_
	93.500	WI DPI	17-530413-InSPIRE-591	(11,736)	49,573	46,906	84.743	-
Pregnancy Assistance Fund Program Substance Abuse and Mostel Health Services Prejects of Regional and	83.500	WIDE	17-0004 10-1110F1RE-091	(11,730)	48,073	40,800	04,743	-
Substance Abuse and Mental Health Services Projects of Regional and	00.040	14/1 51 15	1141		0.000			
National Significance Medicaid Cluster	93.243	WI DHS	Unknown	•	8,000	-	8,000	•
Medical Assistance Program	93.778	WI DHS	44200300	(18,499)	923,721	1,457	906,679	_
Total Medicaid Cluster	83.770	WIDHS	44200300	(18,499)	923,721	1,457	906,679	
i otal moulogia Glastai				(10,438)	323,121	1,407	300,013	
Total U.S. Department of Health and Human Services				(30,686)	985,960	49,921	1,005,195	
TOTAL EXPENDITURES OF FEDERAL AWARDS				\$ (1,605,146)	\$ 12,210,282	\$ 1,783,753	\$ 12,388,889	<u> </u>

The notes to the schedule of expenditures of federal awards are an integral part of this schedule.

Beloit, Wisconsin Schedule of State Financial Assistance For the Year Ended June 30, 2017

					Revenues			
	1	1		(Accrued)		Accrued		
	State	1	State	Deferred	Cash	(Deferred)		1
	I.D.	1	Identifying	Revenue	Received	Revenue	Total	Subrecipient
Grantor Agency/State Program Title	Number	Pass-through Agency	Number	7/1/2016	(Refunded)	6/30/2017	Expenditures	Payments
DEPARTMENT OF PUBLIC INSTRUCTION								
Special Education and School Age Parents	255.101	Direct Program	530413-100	s -	\$ 2.810.470	s -	\$ 2.810.470	s -
State School Lunch Aid	255.102	Direct Program	530413-107		41,101		41,101	•
Common School Fund Library Aid	255.103	Direct Program	530413-104	_	259,726		259,726	•
Bilingual Bicultural Aid Lea	255.106	Direct Program	530413-111	•	192,960	-	192,960	-
General Transportation Aid	255.107	Direct Program	530413-102	•	29,026	-	29,026	-
Equalization Aids	255.201	Direct Program	530413-116	(1,131,337)	•	1.083.459	63,507,031	-
High Cost Special Education Aid	255.210	Direct Program	530413-119	•	166,931		166,931	-
Peer Review and Mentoring	255.301	Direct Program	530413-141	-	6,806	15,425	22,231	•
Alcohol and Other Drug Abuse	255.306	Direct Program	530413-143	-	900	-	900	
State School Breakfast Aid	255.344	Direct Program	530413-108	•	53,948	-	53,948	-
Student Achievement Guarantee in Education (SAGE)	255.504	Direct Program	530413-160		3,323,415	-	3,323,415	-
Aid for High Poverty School District	255.926	Direct Program	530413-121	•	493,079	-	493,079	-
Educator Effective Evaluation System	255.940	Direct Program	530413-154	(45,879)	93,399	-	47,520	-
Per Pupil Aid	255.945	Direct Program	530413-113	(1,098,450)	2,922,450	-	1,824,000	-
Career and Technical Education Incentive Grants	255.950	Direct Program	530413-151	•	19,223	-	19,223	-
Assessments of Reading Readiness	255.956	Direct Program	530413-166	-	15,342	-	15,342	
Aid for Special Ed Transition Grant BBL	255.960	Direct Program	530413-168		1,382	-	1,382	•
Total Department of Public Instruction				(2,275,666)	73,985,067	1,098,884	72,808,285	•
TOTAL STATE PROGRAMS				\$ (2,275,666)	\$ 73,985,067	\$ 1,098,884	\$ 72,808,285	\$ -

The notes to the schedule of state financial assistance are an integral part of this schedule.

Beloit, Wisconsin

Notes to the Schedules of Expenditures of Federal Awards and State Financial Assistance
For the Year Ended June 30, 2017

NOTE A - BASIS OF PRESENTATION

The accompanying schedules of expenditures of federal awards and state financial assistance include the federal and state grant activity of the School District of Beloit and are presented on the modified accrual basis of accounting. The information in these schedules is presented in accordance with the requirements of Title 2 U.S. Code of Federal Regulations Part 200, Uniform Administrative Requirements, Cost Principles, and Audit Requirements for Federal Awards (Uniform Guidance). and the State Single Audit Guidelines. Therefore, some amounts presented in these schedules may differ from amounts presented in, or used in the preparation of, the basic financial statements. The District has not elected to charge a de minimis indirect cost rate of 10% of modified total direct costs.

NOTE B - SPECIAL EDUCATION AND SCHOOL AGE PARENTS PROGRAM

The 2016-2017 eligible costs under the State Special Education Program as reported by the District are \$10,906,990.

NOTE C - FOOD DISTRIBUTION

Nonmonetary assistance is reported in the Schedule of Expenditures of Federal Awards at the fair market value of the commodities received and disbursed.

NOTE D - OVERSIGHT AGENCIES

The U.S. Department of Education has been designated the federal oversight agency for the District. The Wisconsin Department of Public Instruction is the state oversight agency for the District.

NOTE E - PASS THROUGH ENTITIES

Federal awards have been passed through the following agencies:

WI DPI – Wisconsin Department of Public Instruction WI DHS – Wisconsin Department of Health Services

Beloit, Wisconsin
Schedule of Findings and Questioned Costs
For the Year Ended June 30, 2017

Section I - Summary of Auditors' Results

Basic Financial State	ments
------------------------------	-------

Type of auditors' report issued:

Unmodified

Internal control over financial reporting:Material weakness(es) identified?

No

• Significant deficiencies identified?

None reported No

Noncompliance material to basic financial statements noted?

Federal Awards and State Financial Assistance

Internal control over major programs:

Material weakness(es) identified?

No

• Significant deficiencies identified?

None reported Unmodified

Type of auditors' report issued on compliance for major programs Any audit findings disclosed that are required to be reported

y addit findings disclosed that are required to be reported in accordance with the Uniform Guidance?

No

Any audit findings disclosed that are required to be reported in accordance with the *State Single Audit Guidelines*?

No

Identification of major federal programs:

CFDA Number	Name of Federal Programs	-
	Special Education Cluster	
84.027	Special Education - Grants to States	
84.173	Special Education - Preschool Grants	
	Medicaid Cluster	
93.778	Medical Assistance	
State ID Number	Name of State Programs	
255.103	Common School Library Fund	_
255.201	Equalization Aids	
255.504	Student Achievement Guarantee in Education Aid	

Audit threshold used to determine between Type A and Type B programs:

Federal	\$750,000
State	\$250,000
Auditee qualified as low-risk auditee	Yes

Beloit, Wisconsin
Schedule of Findings and Questioned Costs (Continued)
For the Year Ended June 30, 2017

Section II - Financial Statement Finding

There are no findings related to the basic financial statements required to be reported under governmental auditing standards generally accepted in the United States of America for the year ended June 30, 2017.

Section III - Federal and State Award Findings and Questioned Costs

There are no audit findings and questioned costs required to be reported under the Uniform Guidance and the State Single Audit Guidelines for the year ended June 30, 2017.

Section IV - Other Issues

Does the auditors' report or the notes to the financial statement include disclosure with regard to substantial doubt as to the auditee's ability to continue as a going concern? Yes Х No Does the audit report show audit issues (i.e., material non-compliance, nonmaterial non-compliance, questioned costs, material weakness, significant deficiency, management letter comment, excess revenue or excess reserve) related to grants/contracts with funding agencies that require audits to be in accordance with the State Single Audit Guidelines: Department of Public Instruction No Department of Health Services Yes Was a Management Letter or other document conveying audit comments issued as a result of this audit? Yes Name and signature of shareholder David Maccoux, CPA

November 28, 2017

Date of report

Beloit, Wisconsin Schedule of Prior Year Audit Findings and Corrective Action Plan For the Year Ended June 30, 2017

Status of Prior Year Audit Findings

The findings noted in the 2016 Schedule of Findings and Questioned Costs have been reported to the proper state agency. Finding 2016-001 was remedied during the 2016-2017 fiscal year.

Corrective Action Plan for Audit Findings

None Required.